Summarised financial results



RESPONSIBILITIES OF DIRECTORS FOR ANNUAL FINANCIAL STATEMENTS

for the year ended 30 June 2021

The directors of Murray & Roberts Holdings Limited ("Company" or "Murray & Roberts") are responsible for the preparation of the annual financial statements that fairly present the state of affairs of the Company and Murray & Roberts Holdings Limited and its subsidiaries ("Group") at the end of the financial year and of the profit or loss and cash flows for that year in accordance with International Financial Reporting Standards ("IFRS") and per the requirements of the Companies Act No. 71 of 2008 ("Companies Act"). The directors of the Company are responsible for the maintenance of adequate accounting records and the preparation and integrity of the annual financial statements and related information.

To enable directors to meet these responsibilities:

- a) The Murray & Roberts Board of directors ("Board") and management set standards and management implement systems of internal controls, accounting and information systems; and
- b) The audit & sustainability committee recommends Group accounting policies and monitors these accounting policies.

The directors are responsible for the systems of internal control. These systems are designed to provide reasonable, but not absolute assurance as to the reliability of the annual financial statements and to prevent and detect material misstatements and loss. The systems (including controls over the security over the Group and Company website and electronic distribution of annual reports and other financial information) are implemented and monitored by suitably trained personnel with appropriate segregation of authority and duties.

The directors believe, based on information and explanations from management, that the system of internal control is adequate for ensuring the:

- Reliability and integrity of financial and operating information
- Adequate safeguarding, verification and accountability of assets against unauthorised use or disposition
- Compliance of established systems with policies, procedures, laws and regulations

The internal audit function is led by the Group chief audit executive and comprises both internal employees and external resources when required. It serves management and the Board by performing an independent evaluation of the adequacy and effectiveness of risk management, internal controls, financial reporting mechanisms and records, information systems and operations, safeguarding of assets and adherence to laws and regulations. The Group continues to address any control weaknesses which are identified, however, the Group's system of internal controls continues to provide a basis for the preparation of reliable annual financial statements in all material aspects.

The annual financial statements have been prepared in accordance with IFRS, the SAICA Financial Reporting Guides as issued by the Accounting Practices Committee and the Financial Reporting Pronouncements as issued by the Financial Reporting Standards Council and the requirements of the Companies Act and are based on appropriate accounting policies, supported by reasonable judgements. These accounting policies have been applied consistently compared to the prior year except for the adoption of new or revised accounting standards as set out in note 41 of the online annual financial statements. The annual financial statements have been compiled under the supervision of DF Grobler CA(SA), (Group financial director) and the annual financial statements available online have been audited in terms of Section 30(2) of the Companies Act of South Africa.

The directors are of the opinion that the Company and the Group have adequate resources to continue in operation for the foreseeable future based on forecasts and available cash resources and accordingly the annual financial statements have been prepared on a going concern basis.

It is the responsibility of the external auditors to express an opinion on the consolidated and separate financial statements. For their unmodified report to the shareholders of the Company and Group refer to the online annual financial statements.

APPROVAL OF ANNUAL FINANCIAL STATEMENTS

The annual financial statements of the Company and the Group for the year ended 30 June 2021 are available online and were approved by the Board of directors on 01 September 2021 and are signed on its behalf by:

SP Kana Group chairman HJ Laas Group chief executive

DF Grobler Group financial director

GROUP CHIEF EXECUTIVE AND GROUP FINANCIAL DIRECTOR RESPONSIBILITY STATEMENT ON INTERNAL FINANCIAL CONTROLS

for the year ended 30 June 2021

The directors, whose names are stated below, hereby confirm that:

- (a) the annual financial statements available online, fairly present in all material respects the financial position, financial performance and cash flows of the issuer in terms of IFRS;
- (b) no facts have been omitted or untrue statements made that would make the annual financial statements false or misleading;
- (c) internal financial controls have been put in place to ensure that material information relating to the issuer and its consolidated subsidiaries have been provided to effectively prepare the financial statements of the issuer; and
- (d) the internal financial controls are adequate and effective and can be relied upon in compiling the annual financial statements, having fulfilled our role and function within the combined assurance model pursuant to principle 15 of the King Code. Where we are not satisfied, we have disclosed to the audit committee and the auditors the deficiencies in design and operational effectiveness of the internal financial controls and any fraud that involves directors and have taken the necessary remedial action.

HJ Laas

Group chief executive

DF Grobler Group financial director

CERTIFICATION BY COMPANY SECRETARY

for the year ended 30 June 2021

In terms of Section 88(2)(e) of the Companies Act No. 71 of 2008, as amended ("Companies Act"), I, L Kok, in my capacity as Group company secretary, confirm that, to the best of my knowledge and belief, for the year ended 30 June 2021, Murray & Roberts Holdings Limited has filed with the Companies and Intellectual Property Commission all such returns and notices as are required of a public company in terms of the Companies Act and that all such returns and notices appear to be true, correct and up to date.

L Kok

Group company secretary 01 September 2021

AUDIT & SUSTAINABILITY COMMITTEE REPORT

for the year ended 30 June 2021

The audit & sustainability committee ("Committee") assists the Board to fulfil its supervisory role to ensure the integrity of financial reporting in terms of accounting standards and the Listings Requirements of the Johannesburg Stock Exchange Limited ("JSE"). It does so by evaluating the findings of the internal and external auditors, remedial actions taken and the adequacy and effectiveness of the system of internal financial controls required to form the basis for the preparation of reliable financial statements.

The Committee chairman reports on Committee deliberations and decisions at the Board meeting immediately following each Committee meeting. The internal and external auditors have unrestricted access to the Committee chairman. The independence of the external auditor is regularly reviewed and non-audit related services are pre-approved and notified.

MEMBERSHIP

The Group chairman, Group chief executive, Group financial director, Group commercial executive, chief audit executive and the external auditors all attend meetings by invitation. The chairman and all members of the Committee also serve on the risk management committee. This ensures that overlapping responsibilities are appropriately addressed.

TERMS OF REFERENCE

The Committee's responsibilities include:

- Assisting the Board to fulfil its responsibility with regard to financial and auditing oversight including internal financial controls;
- Monitoring and reviewing the Group's accounting policies, disclosures and financial information issued to stakeholders;
- Making recommendations to the Board to ensure compliance with International Financial Reporting Standards ("IFRS");
- Discussing and agreeing the scope, nature and priority of the external and internal audits including the reviewing of the quality and effectiveness of the external audit process;
- Nominating an independent auditor for shareholder approval, terms of audit engagement, determining external auditor fees, the nature and extent of non-audit related services and pre-approving contracts for non-audit related services;
- Reviewing fraud and information technology risk as they relate to financial reporting;
- Receiving and dealing appropriately with any complaints relating to either accounting practices and internal audit or to the content or auditing of entities in the Group's annual financial statements or related matters;
- Reviewing the annual integrated report and recommending approval to the Board;
- Reviewing price sensitive information such as trading statements; and
- Performing functions required of an audit committee on behalf of subsidiaries incorporated in the Republic of South Africa.

STATUTORY DUTIES

In addition to the duties set out in the terms of reference, the Committee performed the required statutory functions in terms of Section 94(7) of the Companies Act of South Africa.

EFFECTIVENESS OF THE EXTERNAL AUDIT PROCESS

The Committee reviews the quality and effectiveness of the external audit process. In particular, the Committee considers the independence of the external auditor. In this regard, the Committee has established an approvals framework for the pre-approval of non-audit services to be rendered by the external auditor and reviews these fees on an ongoing basis.

PricewaterhouseCoopers Inc. ("PwC") served as external auditor for the financial year ended 30 June 2021. The designated auditor is JFM Kotzé. The Committee considers his tenure and that of other key audit partners within the Group in order to reduce familiarity threats to independence.

The Committee is satisfied that the external auditor is independent and has nominated PwC for re-election at the forthcoming annual general meeting of shareholders, with JFM Kotzé as the individual registered auditor. PwC and JFM Kotzé are properly accredited.

FINANCIAL DIRECTOR AND FINANCE FUNCTION

The Committee considered and satisfied itself of the appropriateness of the expertise, experience and performance of the Group financial director during the year. The Committee also considered and satisfied itself of the appropriateness of the expertise and adequacy of resources of the finance function as well as the experience of senior members of management responsible for the finance function.

INTERNAL AUDIT

The Group internal audit function was established to assist the Board and executive management with the achievement of their objectives and has remained a vital part of the Group's governance and combined assurance structures. Internal audit is an independent assurance provider on the adequacy and effectiveness of the Group's governance, risk management and control structures, systems and processes.

The centralised function operates in terms of a formal mandate, in conformance with the International Professional Practices Framework for Internal Audit. Internal audit assurance can only be reasonable and not absolute and does not supersede the Board's and management's responsibility for the ownership, design, implementation, monitoring and reporting of governance, risk management and internal controls.

127

The chief audit executive leads the internal audit function which covers the global operations and is resourced with both internal employees and external resources. It assists the Board and management in maintaining an effective internal control environment by evaluating those controls continuously, using a risk-based approach, to determine whether they are adequately designed, operating efficiently and effectively, and to recommend improvements. The internal audit assurance consists of independent evaluations of the adequacy and effectiveness of risk management, internal controls, financial reporting mechanisms and records, information systems and operations, safeguarding of assets (including fraud prevention) and adherence to laws and regulations. It includes a review of strategic risk mitigations, a risk-based review of major projects, key business processes and systems, the Group's sustainability information, IT governance and IT general controls. An integrated assurance model was applied to ensure a coordinated approach to all assurance activities, appropriate to address the significant risks facing the Group.

The annual plan is based on an assessment of risk areas internal audit and management identify, as well as focus areas highlighted by the Committee and management. The plan also considers work performed by other assurance providers in the Group. The annual audit plan is updated as appropriate to ensure it remains responsive to changes in the business. A comprehensive report on internal audit findings is presented to the audit committee quarterly. Follow-up audits are conducted in areas where major internal control weaknesses are found.

The internal audit activity has a quality assurance and improvement programme, and is subject to an independent external quality assurance review every five years.

The independence, organisational positioning, scope and nature of work of the internal audit function were evaluated by the Committee in June 2021 and determined to be appropriate and consistent with the internal audit strategy and mandate. The Committee approved internal audit's risk-based audit plan for financial year 2022. The internal audit function reports directly to the audit committee and their mandate in relation to the internal audit function is to:

- Approve the appointment and dismissal of the chief audit executive;
- Review and recommend to the Board for final approval, the internal audit charter including, inter alia, the purpose, authority and responsibility of the internal audit activity;
- Receive a summary report of the major findings of all assurance and special investigations internal audit and management's responses. Review and track management's action plans to address results of internal audit assignments;
- Review the expertise, resources and experience of the Group's internal audit function, and disclose the results of the review in the integrated report;
- Review and provide input on the internal audit function's strategic plan, objectives, performance measures, and outcomes;

- Review and approve the risk-based internal audit plan, and make recommendations concerning internal audit projects. Review the internal audit function's performance relative to its audit plan. Review the coordination between the internal and external auditors and the resourcing and standing within the Group of the internal audit function;
- Monitor and evaluate the performance of the chief audit executive and the internal audit function in terms of agreed goals and objectives in order to provide input to management related to evaluating and recording of the performance in the Group's performance management system;
- Recommend to management or the Remuneration Committee the appropriate compensation of the chief audit executive;
- Ensure that the internal audit activity has a quality assurance and improvement programme and that the results of these periodic assessments are presented to the Audit Committee on an exception basis;
- Ensure that the internal audit activity has an external quality assurance review every five years;
- Review the results of the independent external quality assurance review and monitor the implementation of the internal audit activity's action plans to address any recommendations;
- Advise the Board about any recommendations for the continuous improvement of the internal audit activity; and
- Ensure that the chief audit executive has unrestricted access to the chairman of the audit committee.

An internal audit charter, reviewed by the Committee and approved by the Board, formally defines the purpose, authority and responsibility of the internal audit function.

The charter gives the chief audit executive direct access to the Group chief executive, Group financial director, chairman of the audit committee and chairman of the Board.

INTERNAL FINANCIAL CONTROLS

With regards to the Responsibility Statement in terms of paragraph 3.84(K) of the Listings Requirements, the Committee noted:

- The Responsibility Statement submitted by the Group chief executive and the Group financial director in this regard. The Group chief executive, the Group financial director and the Internal Auditors, based on the audit scope, reviewed the controls with regards to internal financial reporting and presented the findings to the Committee. The evaluation of controls by the Group chief executive and the Group financial director included:
 - The identification and classification of risks, including the determination of materiality;
 - Testing the design and determining the implementation of controls to address high risk areas;
 - Utilising Internal Audit to test the operating effectiveness of controls to address the high-risk areas on an annual basis, and other risk areas on a rotational basis; and
 - Obtaining control declarations from divisional and subsidiary management on the operating effectiveness of all key controls at year end.

AUDIT & SUSTAINABILITY COMMITTEE REPORT continued

That a formal combined assurance model is in place and is being reviewed annually by the Committee. Notwithstanding the output of the combined assurance model, board members form their own opinion on the integrity of the information and reports, and the degree to which an effective control environment has been achieved. Nothing came to the attention of the Committee that the combined assurance model is not effective in covering the Group's significant risks and material matters, including financial reporting controls.

Based on the above and the Group's system of internal control and risk management in 2021, which included the design implementation and effectiveness of internal financial controls, a reasonable basis is provided for the preparation of reliable annual financial statements in all material aspects.

AUDIT AND ADMINISTRATION

Financial leadership in Murray & Roberts caters for growth in the business, including ongoing employment and redeployment of senior financial executives. The Group financial director and lead external audit partner attend selected contract and subsidiary reviews throughout the year. Audit close-out meetings are held between external auditors and operational management at year end. A detailed audit summary memorandum is prepared for all Group operating entities and a consolidated report is presented to the Committee. There are agreed procedures for the Committee to seek professional independent advice at the Group's expense.

INTEGRATED REPORTING

During the year under review, external service providers were appointed to provide assurance on the sustainability information. The Committee recommended the Group's annual financial statements for Board approval and will recommend the annual integrated report for approval. It is satisfied that they comply with IFRS on a going concern basis following an assessment of solvency and liquidity requirements.

In preparation of the annual financial statements the Group has taken into consideration the feedback included in the Report Back on Proactive Monitoring of Financial Statements provided by the JSE.

ASSURANCE

Group assurance activities are embedded, sound and are continuously reviewed and where required redirected to ensure appropriate and effective coverage of the Group's operations, implementation of King IVTM principles and recommendations, and sustainability assurance.

The Group's commitment to continuous improvement in achieving acceptable levels of assurance is underscored by various policy frameworks that were developed and implemented, including a stakeholder management framework, regulatory compliance and information management frameworks. The Opportunity Management System was developed in-house and continues to be enhanced to highlight project risks entering the Group's environment. The multi-year rolling internal audit plan is designed to provide assurance that the major risks and key processes are effectively mitigated and managed, to recommend improvements and track the implementation of audit recommendations.

The Group Integrated Assurance Framework governs and coordinates the overall approach to Group risk management. This entails understanding, identifying, reporting, managing and mitigating Group risk, and includes the process of independently auditing Group policies, plans, procedures, practices, systems, controls and activities to ensure that the Group achieves the level of operational efficiency and compliance required by the Board.

The efforts of the various internal and external assurance providers are coordinated to ensure coverage of agreed risk areas and to minimise duplication and eliminate gaps.

KEY AUDIT MATTERS

Key audit matters are those that, PwC, in their professional judgement, were of most significance in their audit of the consolidated financial statements of the current period:

- Estimation uncertainty involved in accounting for revenue from contracts with customers
- Recognition and recoverability of uncertified revenue balances
- Middle East accounting treatment

SIGNIFICANT AREAS OF JUDGEMENT

Further information on significant areas of judgement can be found in note 40 of the online annual financial statements.

CONSOLIDATED AND SEPARATE FINANCIAL STATEMENTS

In our opinion, the consolidated and separate financial statements present fairly, in all material respects the consolidated and separate financial position of the Company and its subsidiaries as at 30 June 2021 and its consolidated and separate financial performance and its consolidated and separate cash flows for the year then ended in accordance with IFRS and the requirements of the Companies Act. In preparation of the annual financial statements the Group and the Committee has taken into consideration the feedback included in the most recent Report Back on Proactive Monitoring of Financial Statements provided by the JSE. The Committee recommended the Group's and Company's annual financial statements to the Board for approval. It is satisfied that they comply with IFRS and that the financial statements be prepared on a going concern basis following an assessment of solvency and liquidity requirements.

On behalf of the Committee:

DC Radley

Audit & sustainability committee chair

01 September 2021

BASIS OF PREPARATION

The Group operates in the mining, energy, resources & infrastructure and power, industrial & water markets and as a result the revenue is not seasonal in nature but is influenced by the nature of the contracts that are currently in progress. Refer to the Business Platform Reviews for a more detailed report on the performance of the different operating platforms within the Group.

The summarised financial results contain the summarised consolidated financial statements derived from the Group's consolidated financial statements for the year ended 30 June 2021, which was approved by the Board of directors on 01 September 2021. The summarised consolidated financial statements are consistent in all material respects with those consolidated financial statements. These summarised consolidated financial statements comprise a consolidated statement of financial position at 30 June 2021, a consolidated statement of financial performance, consolidated statement of other comprehensive income, consolidated statement of changes in equity and consolidated statement of cash flows for the year then ended. The complete set of consolidated financial statements have been prepared in accordance with International Financial Reporting Standards and the SAICA Financial Reporting Guides as issued by the Accounting Practises Committee and Financial Pronouncements as issued by the Financial Reporting Standards Council.

The Group's consolidated financial statements for the year ended 30 June 2021 were audited by the auditor, PricewaterhouseCoopers Inc., on which an unmodified audit opinion was expressed on 01 September 2021.

The complete set of the consolidated financial statements together with the auditor's report is available in the online annual financial statements at www.murrob.com.

GROUP OVERVIEW

129

REPORT OF DIRECTORS

for the year ended 30 June 2021

NATURE OF BUSINESS

Murray & Roberts Holdings Limited is an investment holding company with interests in the mining, energy, resources & infrastructure and power, industrial & water markets.

The Company does not trade and its activities are undertaken through subsidiaries, joint arrangements and associates. Information regarding the Group's major subsidiaries and associate companies appears in Annexure 1 of the consolidated financial statements.

GROUP FINANCIAL RESULTS

Revenue from continuing operations increased to R21,9 billion (FY2020: R20,8 billion). The Group reported earnings before interest and tax from continuing operations of R540 million (FY2020: R17 million loss) and recorded an attributable loss of R180 million (FY2020: R352 million loss), representing a diluted loss per share of 45 cents (FY2020: 89 cents loss). A diluted headline loss per share of 14 cents was recorded (FY2020: 80 cents loss).

Full details of the financial position and results of the Group are set out in these consolidated and separate financial statements. The consolidated and separate financial statements have been prepared in accordance with International Financial Reporting Standards ("IFRS"). The accounting policies have been applied consistently compared to the prior year.

GOING CONCERN AND COVID-19 IMPACT

The Group is recovering from the initial impact it experienced in FY2020 from the pandemic, and related deferrals, closures, and restrictions, with continuing operations returning to profitability in the current financial year. The Group is exposed to the natural resources, industrial, energy, water and infrastructure markets and has a strong order book in the current financial year.

The Group's international scope includes market sectors with robust fixed capital investment fundamentals.

The Energy, Resources & Infrastructure ("ERI") platform performance reflects the platform's target markets, with Australia continuing to invest in resources and infrastructure development. FY2021 saw significant awards with the order book reaching a record high. No significant COVID-19 impact was experienced in this platform in the current financial year. The Mining platform did well with most mines returning to being fully functional in the current financial year. The Americas region experienced a prolonged period of disruption due to the pandemic, which led to high levels of commodity uncertainty and flagged investment decisions by the mining companies, but new awards are evidence of new mining investments. An increase in the demand for commodities is also being noted. The COVID-19 impact experienced in the current financial year was mainly in the Americas region where there were delays of new awards and new work being secured.

The Power, Industrial & Water ("PIW") platform continues to experience limited investment in the market and geographic region it operates in. Uncertain timing of potential project awards necessitated a further reduction of overhead costs in anticipation of lower revenue.

Bombela Concession Company Proprietary Limited ("BCC") operates the Gautrain system which is running with capacity restrictions and at all-time low ridership levels. Passenger demand is expected to remain subdued until the spread of the pandemic is curtailed. Current ridership is circa 10 500 passengers per day, compared to circa 55 000 passengers per day prior to COVID-19. The initial estimated impact of the pandemic on the Group's 50% investment in BCC was accounted for in FY2020. BCC was successful with its business interruption insurance claim, capped at R285 million (M&R share R142,5 million) and the funds upon receipt were used to reduce BCC's debt. The potential prolonged impact of the pandemic on this investment is assessed on an ongoing basis and the COVID-19 impact has been assessed by experts and management based on the best available information to date.

The Group continually monitors its financial position and liquidity structure and implements actions as and when required in order to ensure that the Group has adequate resources.

The Board is satisfied that the consolidated and separate financial statements comply with IFRS on a going concern basis following an assessment of solvency and liquidity requirements.

The directors are of the opinion that the Company and the Group have adequate resources to continue in operation for the foreseeable future based on forecasts and available cash resources and accordingly the annual financial statements have been prepared on a going concern basis.

UNCERTIFIED REVENUE

The Group's uncertified revenue increased to R1,3 billion (FY2020: R1,1 billion). The Group remains confident that revenue recognised as uncertified will be certified and paid once attendant commercial matters have been resolved.

SEGMENTAL DISCLOSURE

The Group operated under three strategic platforms in financial year 2021. An analysis of the Group's results reflects the results and financial position of each platform (refer to Annexure 3 of the online annual financial statements).

1 AUTHORISED AND ISSUED SHARE CAPITAL

Full details of the authorised and issued capital of the Company at 30 June 2021 are contained in note 11 of the online annual financial statements.

Particulars relating to the Vulindlela Trust are set out in note 12 of the online annual financial statements.

At 30 June 2021 the Vulindlela Trust held 10 624 366 (FY2020: 10 624 366) shares against the commitment of shares granted by the Vulindlela Trust totalling 5 065 382 (FY2020: 5 098 588) ordinary shares. The shares held by the Vulindlela Trust were purchased in the market and have not been issued by the Company.

The total number of ordinary shares that may be utilised for purposes of the Murray & Roberts Holdings Limited Employee Share Incentive Scheme ("Scheme") is limited to 5,0% (FY2020: 5,0%) of the total issued ordinary shares of the Company, currently 22 236 806 (FY2020: 22 236 806) ordinary shares. As no shares have been issued to date in connection with the Scheme, this limit remains unutilised.

In terms of the Forfeitable Share Plan ("FSP"), employees were allocated shares during the year by the remuneration committee totalling 10 665 135 shares (FY2020: 7 249 585). The shares held in escrow by the FSP on behalf of the beneficiaries were purchased on the market and have not been issued by the Company.

2 DIVIDEND

Every year, the Board of directors of the Company ("Board") considers an annual dividend, post year end. Dividends are subject to the Group's financial position and market conditions. Considering the Group's large and growing order book, and its impact on working capital requirements, the Board has resolved not to declare a dividend for the period under review.

3 DISCONTINUED OPERATIONS

Discontinued operations in the current year comprise the Middle East Operations, businesses included within the previous Southern Africa Infrastructure & Buildings Platform and the Genrec operations.

Infrastructure & Building Platform

In the current year, an investment in a Joint Venture (Forum SA Trading 284 Proprietary Limited), which holds an interest in an investment property in Mooikloof and falls into the previous Southern Africa Infrastructure & Buildings Platform, met the criteria to be classified as held for sale, in terms of IFRS 5: Non-current Assets Held for Sale and Discontinued Operations ("IFRS 5"). An impairment of R39 million has been recognised in the loss from discontinued operations in the current year, on classification of this investment as a noncurrent asset held for sale.

Middle East Operations

The Middle East Operations were classified as a discontinued operation in the 2020 financial year as a result of being abandoned, in terms of IFRS 5. Towards the end of the current financial year, the Group entered into discussions with a UAE-based investment company to dispose of its investments in Murray & Roberts Contractors (Abu Dhabi) LLC and Murray & Roberts Contractors (Middle East) LLC (part of its Middle East Operations). By 30 June 2021, the discussions had progressed to an advanced stage of negotiations and as a result thereof these companies met the criteria, in terms of IFRS 5, to be classified as a disposal group held for sale. Included in the current year loss from discontinued operations is an impairment of R96 million recognised on classification of this disposal group as held for sale, and a further R39 million foreign exchange rate loss.

4 SPECIAL RESOLUTION

During the year under review the following special resolutions were passed by shareholders:

- 1. Fees payable quarterly in arrears to non-executive directors
- 2. Financial assistance to related or inter-related companies

131

REPORT OF DIRECTORS continued

5 EVENTS AFTER THE REPORTING PERIOD

During July 2021, civil unrest and protest action occurred in many parts of South Africa. This was considered to be a non-adjusting event. There was no significant impact on results post year end.

During the current financial year, as documented in note 30.1 of the online annual financial statements, the Group's exit from the Middle East is progressing and it has entered a transaction process with a UAE-based investment company for the sale to it of the Abu Dhabi and Dubai companies. Regulatory approval is a pre-requisite for the shares to be transferred to the purchaser. The transaction is expected to be concluded by the end of September 2021. Considering the remaining project disputes in each of the two companies, the parties agreed that the consideration for sale would be a nominal amount. The post year end events as discussed above were not considered to be adjusting events and therefore the financial position and results of the Group were not deemed to be significantly affected.

The directors are not aware of any other matter or circumstance, other than noted above, arising since the end of the financial year not otherwise dealt with in the Group and Company annual financial statements which significantly affects the financial position at 30 June 2021 or the results of its operations or cash flows for the year then ended. Events that occurred after the reporting period were indicative of conditions that arose after the reporting period and did not have a material impact on the current financial year results.

6 INTEREST OF DIRECTORS

The directors of the Company held direct beneficial interests in 1 879 694 ordinary shares of the Company's issued ordinary shares (FY2020: 1 327 361). Details of the ordinary shares held per individual director are listed below and also set out in note 38 of the online annual financial statements.

BENEFICIAL	Direct	Indirect
30 June 2021 DF Grobler HJ Laas DC Radley	375 456 1 404 238 100 000	2 142 065 2 277 340 -
30 June 2020 DF Grobler HJ Laas DC Radley	192 557 1 034 804 100 000	1 524 346 2 207 387 -

At the date of this report, these interests remain unchanged.

DIRECTORS

7

8

At the date of this report, the directors of the Company were:

Independent non-executive

SP Kana (Chairman); JA Boggenpoel; R Havenstein; NB Langa-Royds; AK Maditsi; B Mawasha; DC Radley; CD Raphiri

Executive

HJ Laas (Group chief executive) and DF Grobler (Group financial director)

COMPANY SECRETARY

L Kok

The company secretary's business and postal addresses are:

Postal address

PO Box 1000, Bedfordview, 2008

Business address

Douglas Roberts Centre, 22 Skeen Boulevard Bedfordview, 2007

9 AUDITORS

PricewaterhouseCoopers Inc. served as external auditor for the financial year ended 30 June 2021. The designated auditor is JFM Kotzé.

CONSOLIDATED STATEMENT OF FINANCIAL POSITION

as at 30 June 2021

ALL AMOUNTS ARE EXPRESSED IN MILLIONS OF RANDS	Notes	2021	2020
ASSETS			
Non-current assets			
Property, plant and equipment	2	3 548,2	3 374,0
Goodwill	3	1 102,2	1 124,6
Other intangible assets	4	400,2	506,0
Investments in joint ventures & associates	5 & 34	2,0	76,4
Other investments Deferred taxation assets	6	1 435,3	1 227,3
Net investment in lease	20	609,4 2,9	689,3 76,0
Receivables		1,1	19,9
Total non-current assets		7 101,3	7 093,5
Current assets			
Inventories	7	406,6	360,0
Amounts due from contract customers	8	5 545,2	6 039,1
Trade and other receivables	9	2 054,1	1 897,5
Net investment in lease		66,5	72,6
Taxation assets	33	35,7	20,9
Cash and cash equivalents	10	3 697,3	3 415,3
Total current assets		11 805,4	11 805,4
Assets classified as held for sale	30	832,6	-
Total assets		19 739,3	18 898,9
EQUITY AND LIABILITIES			
Stated capital	11	2 559,5	2 595,5
Reserves	13 & 14	1 188,3	1 620,5
Retained earnings		1 212,8	1 394,5
Equity attributable to owners of Murray & Roberts Holdings Limited		4 960,6	5 610,5
Non-controlling interests	15	23,9	8,2
Total equity		4 984,5	
Non-current liabilities			
Long term loans	17	786,2	1 197,9
Retirement benefit obligations	18	2,2	13,5
Long term provisions	19	45,2	91,0
Deferred taxation liabilities	20	110,4	104,3
Payables		95,6	108,2
Total non-current liabilities		1 039,6	1 514,9
Current liabilities			
Amounts due to contract customers	8	4 228,5	3 543,2
Trade and other payables	22	5 319,9	4 273,9
Short term loans	23	795,8	1 213,1
Taxation liabilities	33	126,1	191,0
Provisions for obligations	24	311,4	238,8
Subcontractor liabilities	21	729,9	1 193,1
Bank overdrafts	10	1 430,3	1 111,3
Derivative financial instruments		1,8	0,9
Total current liabilities		12 943,7	11 765,3
Liabilities classified as held for sale	30	771,5	-
Total liabilities		14 754,8	13 280,2
Total equity and liabilities		19 739,3	18 898,9

CONSOLIDATED STATEMENT OF FINANCIAL PERFORMANCE

for the year ended 30 June 2021

		0004	
ALL AMOUNTS ARE EXPRESSED IN MILLIONS OF RANDS	Notes	2021	2020
Continuing operations Revenue Profit before interest, depreciation and amortisation Depreciation Amortisation of intangible assets	25	21 881,7 1 422,8 (806,0) (76,8)	20 837,7 833,7 (759,0) (91,6)
Profit/(loss) before interest and taxation Interest expense Interest income	26 27 28	540,0 (240,8) 32,6	(16,9) (301,4) 80,3
Profit/(loss) before taxation Taxation expense	29	331,8 (243,2)	(238,0) (150,5)
Profit/(loss) after taxation (Loss)/profit from equity accounted investments		88,6 (0,6)	(388,5) 1,9
Profit/(loss) for the year from continuing operations (Loss)/profit from discontinued operations	30	88,0 (254,5)	(386,6) 15,6
Loss for the year		(166,5)	(371,0)
Attributable to: Owners of Murray & Roberts Holdings Limited Non-controlling interests	15	(179,9) 13,4	(351,6) (19,4)
		(166,5)	(371,0)

Basic and diluted loss per share were 46 cents (FY2020: 89 cents) and 45 cents (FY2020: 89 cents) respectively.

Continuing basic and diluted earnings per share were 19 cents (FY2020: 97 cents loss per share) and 18 cents (FY2020: 97 cents loss per share) respectively.

For further details refer to note 31 of the online annual financial statements.

CONSOLIDATED STATEMENT OF COMPREHENSIVE INCOME

for the year ended 30 June 2021

ALL AMOUNTS ARE EXPRESSED IN MILLIONS OF RANDS	Notes	2021	2020
Loss for the year		(166,5)	(371,0)
OTHER COMPREHENSIVE INCOME/(LOSS):			
Items that will not be reclassified subsequently to profit or loss:			
Effects of remeasurements on retirement benefit obligations	14	6,9	(2,7)
		6,9	(2,7)
Items that may be reclassified subsequently to profit or loss:			
Exchange differences on translating foreign operations	13 & 15	(436,8)	598,5
		(436,8)	598,5
Other comprehensive (loss)/income for the year net of taxation		(429,9)	595,8
Total comprehensive (loss)/income		(596,4)	224,8
Total comprehensive (loss)/income attributable to:			
Owners of Murray & Roberts Holdings Limited		(612,7)	247,1
Non-controlling interests		16,3	(22,3)
		(596,4)	224,8

GROUP OVERVIEW

LEADERSHIP REVIEW

BUSINESS Platform reviews

CONSOLIDATED STATEMENT OF CHANGES IN EQUITY

for the year ended 30 June 2021

ALL AMOUNTS ARE EXPRESSED IN MILLIONS OF RANDS	Stated capital	Translation reserve	Other capital reserves	Retained earnings	Attributable to owners of Murray & Roberts Holdings Limited	Non- controlling interests	Total equity
Balance at 01 July 2019	2 593,7	955,5	70,6	1 973,3	5 593,1	34,1	5 627,2
Total comprehensive income/ (loss) for the year Treasury shares disposed Treasury shares acquired Utilisation of share-based	– 105,2 (136,5)	601,4 - -	(2,7) _ _	(351,6) _ _	247,1 105,2 (136,5)	(22,3) – –	224,8 105,2 (136,5)
payment reserve	33,1	_	(33,1)	-		-	-
Recognition of share-based payment Dividends declared and paid	- -	-	28,8 _	_ (227,2)	28,8 (227,2)	– (3,6)	28,8 (230,8)
Balance at 30 June 2020 Total comprehensive (loss)/	2 595,5	1 556,9	63,6	1 394,5	5 610,5	8,2	5 618,7
income for the year Treasury shares disposed Treasury shares acquired	_ 20,9 (76,5)	(439,7) _ _	6,9 - -	(179,9) _ _	(612,7) 20,9 (76,5)	16,3 – –	(596,4) 20,9 (76,5)
Transfer from retained earnings Utilisation of share-based	-	-	1,8	(1,8)	-	_	-
payment reserve Recognition of share-based	19,6	-	(19,6)	-	-	_	-
payment Acquisition of business	-	-	18,4 _	-	18,4 -	– (0,6)	18,4 (0,6)
Balance at 30 June 2021	2 559,5	1 117,2	71,1	1 212,8	4 960,6	23,9	4 984,5

CONSOLIDATED STATEMENT OF CASH FLOWS

for the year ended 30 June 2021

ALL AMOUNTS ARE EXPRESSED IN MILLIONS OF RANDS	Notes	2021	2020
Cash flows from operating activities Receipts from customers Payments to suppliers and employees		21 927,1 (19 049,5)	21 019,9 (21 072,4)
Cash generated by/(utilised from) operations Interest received Interest paid Taxation paid Taxation refund	32 33 33	2 877,6 35,4 (231,4) (287,5) 27,7	(52,5) 85,4 (296,3) (272,6) 8,6
Operating cash flow Dividends paid to owners of Murray & Roberts Holdings Limited Dividends paid to non-controlling interests		2 421,8 - -	(527,4) (227,2) (3,6)
Net cash inflow/(outflow) from operating activities		2 421,8	(758,2)
Cash flows from investing activities Payment for acquisition of subsidiaries, net of cash acquired Cash received from reclassification of joint venture to joint operation Purchase of intangible assets other than goodwill Purchase of property, plant and equipment	4 2	(6,0) - (35,4) (1 154,0)	(37,9) 86,7 (20,9) (654,2)
 Replacements Additions Acquisition of assets by means of a lease (non-cash) 		(45,8) (1 315,7) 207,5	(112,7) (1 479,7) 938,2
Proceeds on disposal of intangible assets Proceeds on disposal of property, plant and equipment Proceeds on disposal of assets held for sale Dividends received from the Bombela Concession Company Other	6	0,3 49,8 - - 1,3	4,6 116,5 20,9 328,0 0,7
Net cash outflow from investing activities		(1 144,0)	(155,6)
Cash flows from financing activities Net acquisition of treasury shares		(55,6)	(31,3)
 Acquisition of treasury shares Disposal of treasury shares 		(76,5) 20,9	(136,5) 105,2
Net movement in borrowings	32	(798,3)	(685,1)
– Loans raised – Loans repaid – Leases repaid		614,1 (930,7) (481,7)	698,9 (665,0) (719,0)
Net cash outflow from financing activities		(853,9)	(716,4)
Total increase/(decrease) in net cash and cash equivalents Net cash and cash equivalents at beginning of year Effect of exchange rates		423,9 2 304,0 (436,5)	(1 630,2) 3 419,5 514,7
Net cash and cash equivalents at end of year^	10	2 291,4	2 304,0
 Cash and cash equivalents balance comprises of: Cash Reclassification to held for sale Overdraft 		3 697,3 24,4 (1 430,3)	3 415,3 – (1 111,3)

GROUP OVERVIEW

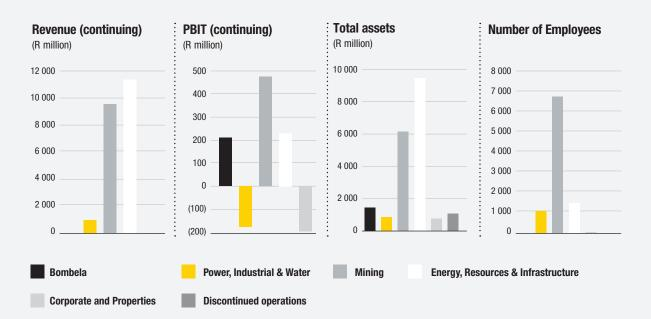
SHAREHOLDERS'

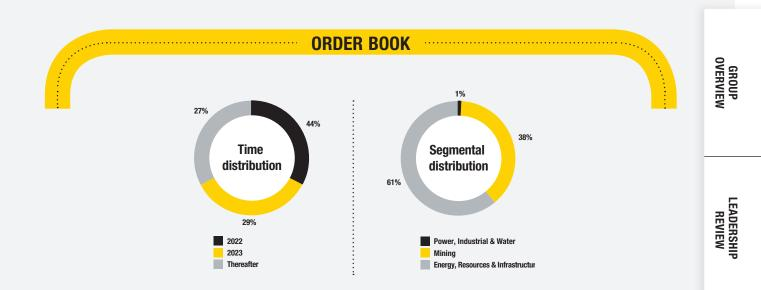
STATEMENT OF VALUE CREATED

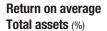
for the year ended 30 June 2021

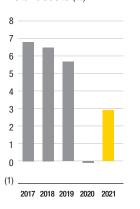
ALL AMOUNTS ARE EXPRESSED IN MILLIONS OF RANDS	2021	%	2020	%
Revenue Less: Cost of materials, services and subcontractors	21 881,7 (9 885,8)		20 837,7 (8 294,4)	
Value created	11 995,9		12 543,3	
Distributed as follows: To employees Payroll costs	10 867,6	90,6	11 538,3	91,9
To providers of finance Net interest expense	208,2	1,7	221,1	1,8
To government Company taxation	217,2	1,8	284,9	2,3
To maintain and expand the Group Reserves available to ordinary shareholders Depreciation Amortisation	(179,9) 806,0 76,8		(351,6) 759,0 91,6	
	702,9	5,9	499,0	4,0
	11 995,9	100,0	12 543,3	100,0
Number of people ¹	9 393		9 049	
State and local taxes charged to the Group or collected on behalf of governments by the Group				
Company taxation	217,2		284,9	
Indirect taxation	937,0		992,5	
Employees' tax	1 378,0		1 298,9	
	2 532,2		2 576,3	

1 People includes direct joint arrangement hires and third party contractors of 1 025 (FY2020: 2 170).



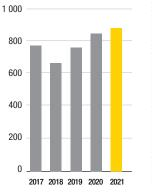




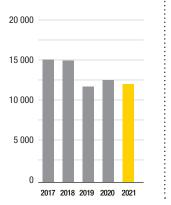


Productiviry of assets (Assets per 1 000 turnover)

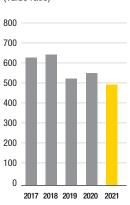




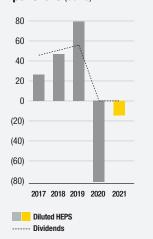
Creation of value (R million)



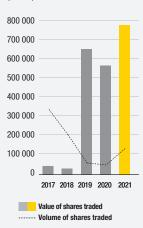




Diluted HEPS and Dividends per share (Cents)

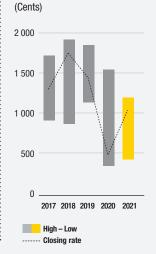


Value of shares traded (R'000)

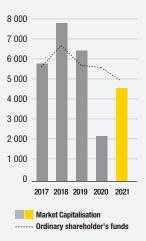


.....

Share price movement



: Market capitalisation (R million)





BUSINESS Platform reviews

TEN-YEAR FINANCIAL REVIEW

30 June 2021

ALL AMOUNTS ARE EXPRESSED In Millions of Rands	2021	2020	2019	2018	2017	2016	2015	2014	2013	2012
SUMMARISED STATEMENTS OF FINANCIAL PERFORMANCE Revenue	21 882	20 838	20 113	21 379	20 789	24 445	23 073	28 680	27 496	23 750
Profit/(loss) before interest and taxation Net interest expense	540 (208)	(17) (221)	847 (56)	898 (42)	1 055 (36)	1 343 (62)	1 036 (61)	1 397 (53)	2 054 (119)	(68) (252)
Profit/(loss) before taxation Taxation expense	332 (243)	(238) (151)	791 (297)	856 (298)	1 019 (167)	1 281 (295)	975 (187)	1 344 (483)	1 935 (619)	(320) (174)
Profit/(loss) after taxation (Loss)/profit from equity accounted investments (Loss)/profit from discontinued operations Non-controlling interests	89 (1) (255) (13)	(389) 2 16 19	494 (4) (144) (9)	558 21 (311) (1)	852 7 (821) 10	986 18 (214) (37)	788 3 103 (13)	861 1 538 (139)	1 316 164 (10) (466)	(494) 144 (242) (144)
(Loss)/profit attributable to owners of Murray & Roberts Holdings Limited	(180)	(352)	337	267	48	753	881	1 261	1 004	(736)
SUMMARISED STATEMENTS OF FINANCIAL POSITION Non-current assets Current assets Goodwill Deferred taxation assets	5 390 12 638 1 102 609	5 280 11 805 1 125 689	4 338 10 672 958 422	4 252 9 033 616 385	3 857 9 154 607 585	4 849 11 870 642 604	6 411 11 160 636 596	6 410 12 488 486 427	6 017 17 365 488 657	7 323 14 042 437 634
Total assets	19 739	18 899	16 390	14 286	14 203	17 965	18 803	19 811	24 527	22 436
Equity attributable to owners of Murray & Roberts Holdings Limited Non-controlling interests Total equity Non-current liabilities	4 961 24 4 985 1 040	5 611 8 5 619 1 515	5 717 34 5 751 1 423	6 696 48 6 744 505	6 541 64 6 605 665	7 201 63 7 264 1 117	6 498 25 6 523 2 526	5 905 27 5 932 1 908	7 041 1 657 8 698 1 958	5 887 1 215 7 102 1 596
Current liabilities Total equity and liabilities	13 714 19 739	11 765 18 899	9 216 16 390	7 037 14 286	6 933 14 203	9 584 17 965	9 754 18 803	11 971 19 811	13 871 24 527	13 738 22 436

RATIOS AND STATISTICS

30 June 2021

ALL AMOUNTS ARE EXPRESSED										
N MILLIONS OF RANDS	2021	2020	2019	2018	2017	2016	2015	2014	2013	2012
EARNINGS										
(Loss)/earnings per share (cents)	(10)	(00)	05	07	10	100	040	010	0.47	(01.0)
- Basic - Diluted	(46) (45)	(89) (89)	85 83	67 66	12 12	189 182	218 213	310 305	247 245	(214)
- Diluted Headline (loss)/earnings per share	(45)	(69)	03	00	12	102	213	305	240	(214)
(cents)										
- Basic	(14)	(80)	80	47	27	158	212	221	188	(246)
- Diluted	(14)	(80)	78	46	26	153	207	217	186	(246)
Dividends per share (cents)	–	-	55	50	45	45	50	50	-	-
Dividend cover ¹	-	-	1,4	0,9	0,6	3,4	4,1	4,3	_	-
nterest cover	2,2	(0,1)	6,7	8,7	10,1	11,5	8,4	7,4	9,2	(0,2)
PROFITABILITY							•••••	•••••		
PBIT on revenue (%)	2,5	(0,1)	4,2	4,2	5,1	5,5	4,5	4,9	7,5	(0,3)
PBIT on average total assets (%)	2,8	(0,1)	5,5	6,3	6,6	7,3	5,4	6,3	8,7	(0,3)
Attributable (loss)/profit on average										
ordinary shareholders' funds (%)	(3,4)	(6,2)	5,4	4,0	0,7	11,0	14,2	19,5	15,5	17,1
PRODUCTIVITY										
Per R1 000 of revenue:										
Payroll cost (Rands)	497	554	525	645	630	535	591	470	448	476
Total average assets (Rands)	883	847	763	666	774	752	837	773	854	884
Value created (Rm) ² Value ratio ²	12 033 1,10	12 575 1,09	11 800 1,11	14 993 1,07	15 098 1,05	16 246 1,11	17 352 1,13	17 773 1,16	17 660 1,20	15 237 1,05
	1,10	1,09	I,II	1,07	1,05				1,20	1,00
FINANCE										
As a percentage of total equity		00	00	7	0		00	10	00	04
Total interest bearing debt Total liabilities	60 296	63 236	29 185	7	9	14	23 188	42 234	23 182	31 216
Current assets to current liabilities	0,92	1,00	1,16	112 1,28	115 1,32	147 1,24	1,14	234 1,04	1,25	1,02
Operating cash flow (Rm)	2 422	(527)	1 311	713	795	762	586	931	1 653	(2 318)
Operating cash flow per share (cents)	544,5	(118,6)	294,8	160,3	178,8	171,4	132	209	372	(521)
		(***2,0)				, .				(
OTHER										
Neighted average ordinary shares in issue (millions)	444,7	444.7	444.7	444.7	444,7	444.7	444.7	444.7	444,7	382,7
Weighted average number	444,7	444,7	444,7	444,7	444,7	444,7	444,7	444,7	444,7	002,7
of treasury shares (millions)	51,1	47,5	47,3	46,6	47,1	46,1	41,4	38,3	37,9	39,2
	0.,1	,0	9 650	10 649	20 642	33 893	29 581	25 498	33 281	00,2

DEFINITIONS

Dividend cover	Diluted headline (loss)/earnings per share divided by dividend per share
PBIT	Profit/(loss) before interest and taxation
Interest cover	PBIT divided by interest expense
Value ratio	Value created as a multiple of payroll cost
Average	Arithmetic average between consecutive year ends
••••••	

1 Based on total HEPS.

2 Includes continuing and discontinued operations.

GROUP OVERVIEW

LEADERSHIP REVIEW

BUSINESS Platform reviews

GOVERNANCE, RISK AND REMUNERATION REPORTS

SEGMENTAL ANALYSIS

30 June 2021

	Gro	oup	Discontinued excluded fro opera		
ALL AMOUNTS ARE EXPRESSED IN MILLIONS OF RANDS	2021	2020	2021	2020	
SUMMARISED STATEMENT OF FINANCIAL PERFORMANCE Revenue	21 882	20 838	35	182	
Profit/(loss) before interest and taxation Net interest (expense)/income	540 (208)	(17) (221)	(256) 1	19 4	
Profit/(loss) before taxation Taxation (expense)/credit	332 (243)	(238) (151)	(255) –	23 (7)	
Profit/(loss) after taxation (Loss)/profit from equity accounted investments (Loss)/profit from discontinued operations Non-controlling interests	89 (1) (255) (13)	(389) 2 16 19	(255) - - 1	16 - - 16	
(Loss)/profit attributable to holders of Murray & Roberts Holdings Limited	(180)	(352)	(254)	32	
SUMMARISED STATEMENT OF FINANCIAL POSITION Non-current assets Current assets ² Goodwill	5 999 12 638 1 102	5 969 11 805 1 125	- 1 110 -	1 571	
Total assets	19 739	18 899	1 110	1 571	
Ordinary shareholders' equity Non-controlling interests	4 961 24	5 611 8	26 -	78 2	
Total equity Non-current liabilities Current liabilities ²	4 985 1 039 13 715	5 619 1 515 11 765	26 5 1 079	80 6 1 485	
Total equity and liabilities	19 739	18 899	1 110	1 571	
SUMMARISED STATEMENT OF CASH FLOWS Cash generated from/(utilised by) operations Interest and taxation	2 878 (456)	(53) (474)	(258) (66)	(57) (69)	
Operating cash flow ³	2 422	(527)	(324)	(126)	

1 Mainly includes the Southern African Infrastructure & Building businesses, Genrec Engineering, Middle East and Gautrain.

2 Includes assets and liabilities classified as held for sale.

3 Includes inter-segmental transactions.

Bombela		Power, Ir & Wa		Min	ing	Energy, R & Infrast		Corpora Proper	
2021	2020	2021	2020	2021	2020	2021	2020	2021	2020
-	_	978	1 987	9 536	11 972	11 365	6 876	3	3
 209 (26)	119 (34)	(175) (10)	(44) –	473 (68)	630 (94)	227 (8)	(454) (12)	(194) (96)	(268) (81)
 183 -	85 –	(185) 4	(44) (3)	405 (203)	536 (246)	219 (27)	(466) 88	(290) (17)	(349) 10
 183 (1) –	85 - -	(181) – –	(47) _ _	202 - -	290 - -	192 - -	(378) – –	(307) _ _	(339) 2 -
 (4)	_	-	(4)	(9)	5	_	2	-	
178	85	(181)	(51)	193	295	192	(376)	(307)	(337)
1 436 - -	1 225 - -	70 742 52	98 837 52	2 133 3 663 354	2 843 4 203 359	1 879 7 057 696	1 224 5 064 714	481 66 –	579 130 -
 1 436	1 225	864	987	6 150	7 405	9 632	7 002	547	709
1 172 -	967 -	216 37	207 34	3 183 14	3 546 3	1 561 (27)	1 867 (31)	(1 197) –	(1 054) –
1 172 240 24	967 240 18	253 17 594	241 59 687	3 197 583 2 370	3 549 774 3 082	1 534 70 8 028	1 836 266 4 900	(1 197) 124 1 620	(1 054) 170 1 593
 1 436	1 225	864	987	6 150	7 405	9 632	7 002	547	709
(4) (17)	(2) (27)	(302) 4	(463) 34	1 083 (257)	810 (314)	2 209 10	68 169	150 (130)	(409) (267)
 (21)	(29)	(298)	(429)	826	496	2 219	237	20	(676)

. .

...

group overview

LEADERSHIP REVIEW

BUSINESS Platform reviews

GOVERNANCE, RISK AND REMUNERATION REPORTS

SUMMARISED FINANCIAL RESULTS

SHAREHOLDERS'

Shareholders' information



ANALYSIS OF SHAREHOLDERS

FOR THE YEAR ENDED 30 JUNE 2021

Shareholder spread	Number of holders	% of total shareholders	Number of shares	% of issued capital
1-1,000 shares	6 165	74.38	1 005 052	0.23
1,001—10,000 shares	1 594	19.23	5 625 490	1.26
10,001—100,000 shares	429	5.18	13 257 041	2.98
100,001-1,000,000 shares	80	0.97	26 234 282	5.90
1,000,001 shares and above	21	0.24	398 614 253	89.63
Total	8 289	100.00	444 736 118	100.00
Category				
Unit Trusts / Mutual Funds	46	0.55	58 273 410	13.10
Pension Funds	44	0.53	97 037 086	21.82
Corporate holding	1	0.01	120 102	0.03
Private Investor	131	1.58	213 956 748	48.11
Insurance Companies	9	0.11	3 081 134	0.69
Custodians	10	0.12	2 843 059	0.64
Trading Position	10	0.12	5 329 740	1.20
Unclassified	6	0.07	21 260 618	4.78
Medical Aid Scheme	3	0.04	162 112	0.04
Black Economic Empowerment	3	0.04	31 696 039	7.13
Charity	1	0.01	52 626	0.01
Foreign Government	1	0.01	530 242	0.12
ESG	1	0.01	47 980	0.01
Exchange-Traded Fund	1	0.01	471 144	0.11
Hedge Fund	1	0.01	873 438	0.20
University	2	0.02	67 934	0.02
Other	8 019	96.76	8 932 706	1.99
Total	8 289	100.00	444 736 118	100.00

r.

_

_

MAJOR SHAREHOLDERS HOLDING 5% OR MORE OF THE COMPANY'S ORDINARY SHARES	Number of shares	% of issued capital
ATON	194 855 660	43.81
Government Employees Pension Fund	83 719 133	18.82
FUND MANAGERS HOLDING 5% OR MORE OF THE COMPANY'S ORDINARY SHARES	Number of shares	% of issued capital
ATON	194 855 660	43.81
Public Investment Corporation	85 768 344	19.29

SHAREHOLDER SPREAD	Number of shareholders	% of shareholders	Number of shares	% of issued capital
Non-public* Public	14 8 275	0.17 99.83	334 205 284 110 530 834	75.15 24.85
Total	8 289	100.00	444 736 118	100.00
Domestic International			209 545 213 235 190 905	47.12 52.88
			444 736 118	100.00

* Includes directors, employees and associates.

SHAREHOLDERS' DIARY

Financial year-end	END-JUNE	
Publication of annual integrated report	END-SEPTEMBER	
Annual general meeting	DECEMBER	
Publication of FY2022 half year results	MARCH 2022	
Publication of FY2022 full year results	AUGUST 2022	
For a comprehensive Shareholders' Diary please visit		

For a comprehensive Shareholders' Diary, please visi the Investor's portal on www.murrob.com.

ADMINISTRATION AND CORPORATE OFFICE

Company Registration Number: 1948/029826/06 JSE Share Code: MUR ISIN: ZAE000073441

Business address and registered office

Douglas Roberts Centre 22 Skeen Boulevard, Bedfordview 2007 Republic of South Africa

Postal and electronic addresses and telecommunications numbers

PO Box 1000, Bedfordview 2008 Republic of South Africa **Telephone:** +27 11 456 6200 **Email:** info@murrob.com **Website:** www.murrob.com

Share transfer secretaries

JSE Investor Services and JSE Investor Services CSDP Postal Address: PO Box 4844 Johannesburg 2000 Phone: 0861 546572 Fax: +27 86 674 4381 Email: info@jseinvestorservices.co.za Compliments: compliments@jseinvestorservices.co.za Complaints: complaints@jseinvestorservices.co.za

Auditors

PricewaterhouseCoopers Inc 4 Lisbon Lane Waterfall City, Jukskei View 2090 Telephone: +27 (0)11 797 4000

Sponsor

The Standard Bank of South Africa Limited 3rd Floor East Wing 30 Baker Street, Rosebank 2196

Investor relations and media enquiries

Ed Jardim Telephone: +27 11 456 6200 Email Address: ed.jardim@murrob.com 147

GLOSSARY OF TERMS

ASM Annual General Meeting KPA APAC Asia-Pacífic ING ATON ATON GmbH ITI BBBEE Broad-based Black Economic ITI Empowerment ITGSIP BCV Bombela Civils Joint Venture ITICSIP BCV Bombela Civils Joint Venture Km BESS Battery Lenergy Storage System Km Board The Board of Murray & Roberts Holdings MPCRN Dembela Operating Company Bd Barrel per Day MAP/CRN Brownfield Existing, developed infrastructure on which expansion or redevelopment occurs MRW CFO Chief financial officer MRW CAGR Compound Annual Growth Rate MWW CAFEX Capital Expenditure MW Company Roberts Holdings Limited MPI CSI Corporate social investment Offer CSI Corporate social responsibility Offer CRM Critical Risk Management Oms Companies Act Act 71 of 2008 (as amended) DEM EBIT Earnings Before Interest, Tax, Depreciation and Amoritaciton	Al	Artificial Intelligence	KPI
APACAsia-PacificLNGATONATON GrnbHLTIBBBEEBroad-based Black EconomicLTIECBombela Concessions CompanyLTCSIPBCJWBombela Concessions CompanyLTCSIPBCABombela Concessions CompanyMAPCRNBOATThe Board of Muray & Roberts HoldingsImitedBOCBombela Operating CompanyMAPCRNBOCBombela Operating CompanyMAPCRNBodBornela Operating CompanyMAPCRNBodBornela Operating CompanyMap2 CRNBrownfieldExisting, developed infrastructure on whichexpansion or redevelopment occursCEOChief executive officerMWCARRCompound Annual Growth RateNPICARRCorporate social InvestmentOEMCSRCorporate social InvestmentOEMCSRCorporate social InvestmentOEMCSRCorporate social InvestmentOEMCompanies ActAct 71 of 2008 (as amended)OBMEBITDAEarnings Before Interest, Tax, DepreciationPVEPCMEngineering, Procurement, ConstructionPWEPCMEngineering, Procurement, ConstructionPWFPSEarnings Per ShareRAPFRDFinal Investment DecisionRAPFY2020Fort the year ended 30 June 2021RAPFY2020Fort the year ended 30 June 2021Share OpiGRendieldNeuray & Roberts Holdings and its subcidiariesShare OpiFY2020Fort t			
BBBEE Broad-based Black Economic Empowerment ITT BC: Bombela Concessions Company ITTSR BC: Bombela Concessions Company ITTSR BC: Bombela Civils Joint Venture W Bess Battery Energy Storage System W Board The Board of Murray & Roberts Holdings Limited MAP/CRW BOC Bombela Operating Company MAP/CRW Bpd Barrel per Day MarA/CRW Brownfield Existing, developed infrastructure on which expansion or redevelopment occurs MRW CBO Chief executive officer MW Nea CARE Componet Annual Growth Rate MW Nea CARE Corporate social investment OEM OMS CSR Corporate social investment OMS OMS CBITDA Earnings Before Interest, Tax, Depreciation and Amortisation PW Order Boo EBIT Earnings Before Interest, Tax, Depreciation PHG PPE FPC Engineering, Procurement and Construction PW PMG EPS <td< th=""><th>APAC</th><th>*</th><th>LNG</th></td<>	APAC	*	LNG
EmpowermentLTIFRBCCBornbela Concessions CompanyLTIFRBC/VBornbela Concessions CompanyICGSIPBessBattery Energy Storage SystemKvBoardThe Board of Murray & Roberts HoldingsmJurnitedExisting, developed infrastructure on which expansion or redevelopment occursMAP/CRNBodEbornbela Operating CompanyM&ABydBarrel per DayMKABrownfieldExisting, developed infrastructure on which expansion or redevelopment occursMMPCEOChief financial officerMtwCAGRCompound Annual Growth PateMWACAPEXCapital ExpenditureMWACarbiaCorporate social investmentDEMCSICorporate social investmentDEMCSRCorporate social investmentOMSCBITDAEarnings Before Interest and TaxDAMCBITDAEarnings Before Interest and TaxOMREBITDAEarnings Per SharePVERSEngineering, Procurement, Construction and AmanagementPWEPSEarnings Per SharePPFGFFree Cash FlowRAPFIDFinal Investment DecisionRAPFSPFortietable Share PlanSDGFY2020For the year ended 30 June 2020RMIPPFY2021For the	ATON	ATON GmbH	LTI
BCC Bombela Concessions Company LTCSIP BCJV Bombela Civils Joint Venture Km Bess Battery Energy Storage System Km Board The Board of Murray & Roberts Holdings Limited MAP/CRW Bod Barrel per Day MAP/CRW Brownfield Existing, developed infrastructure on which expansion or redevelopment occurs M&M CEO Chief executive officer MMW CAGR Compound Annual Growth Pate Near Orde CAGR Compound Annual Growth Pate Near Orde CAREX Capital Expenditure Near Orde Company Murray & Roberts Holdings Limited OMS CSR Corporate social responsibility OHP CRM Critical Risk Management OMS Companies Act Act 71 of 2008 (as amended) OMS EBIT Earnings Before Interest, Tax, Depreciation and Amoritsation Order Boo EVEMA Engineering, Procurement and Construction Order Boo EPC Engineering, Procurement and Construction PV FPS Earnings Per Sh	BBBEE		LTI
BCJW Bombela Civils Joint Venture It. Main BESS Battery Energy Storage System Km Board The Board of Murray & Roberts Holdings Limited MAP/CRN BOC Bombela Operating Company MAP/CRN Bpd Barel per Day MAP/CRN Brownfield Existing, developed infrastructure on which expansion or redevelopment occurs MMR CEO Chief financial officer Mtpa CAGR Compound Annual Growth Rate New CAPEX Capital Expenditure Near Orde Capital Expenditure Cempany Muray & Roberts Holdings Limited NPL CSI Corporate social investment OBM OBM OBM CSI Corporate social investment OBM OBM OBM CBIT Earnings Before Interest, Tax, Depreciation and Amagement Order Box Order Box EPC Engineering, Procurement, Construction and Management PW PW EPS Earnings Ber Share PN PN EPS Environmental, Social and Governance PPE Fy2020 For the year ended 30 June 2020 RMIPP			LTIFR
BESS Battery Energy Storage System NM Beard The Board of Murray & Roberts Holdings Limited M BOC Bombela Operating Company MAP/CRW Bpd Barrel per Day MAP/CRW Brownfield Existing, developed infrastructure on which expansion or redevelopment occurs MRW CEO Chief executive officer MRW CAGR Compound Annual Growth Pate MWW CapeX Capital Expenditure Near Orde Company Murray & Roberts Holdings Limited NPI CRS Corporate social investment OEM CSB Corporate social investment OMS Captal Earnings Before Interest and Tax DBAM Order Boo BBITD Earnings Before Interest, Tax, Depreciation and Amortisation Order Boo EE Employment Equity PW EMEA Europe, Middle East & Africa PP EPC Engineering, Procurement, Construction and Amagement PNG FSP For the year ended 30 June 2020 For the year ended 30 June 2021 FY2020 For the year			LTCSIP
Board The Board of Murray & Roberts Holdings Limited W BOC Bornbela Operating Company MAP/CRN Bpd Barrel per Day MAP/CRN Brownfield Existing, developed infrastructure on which expansion or redevelopment occurs MKA CEO Chief financial officer MRW CAGR Compond Annual Growth Rate MW CAGR Corporate social investment OEM CSI Corporate social responsibility OHP CRM Critical Bisk Management OMS CBITDA Earnings Before Interest, Tax, Depreciation and Amortisation Order Boo EBITD Earnings Before Interest, Tax, Depreciation and Amortisation PW EPC Engineering, Procurement, Construction and Management PV EPS Earnings Per Share PP ERI Energy, Resources & Infrastructure PR PSP For the year ended 30 June 2021 REIPP For the year ended 30 June 2021 SADC SADC FX2020 For the year ended 30 June 2021 SADC FX2020 For the year		•	Km
LimitedMAP/CRWB0CBornbela Operating CompanyMAP/CRWBpdBarrel per DayM&ABrownfieldExisting, developed infrastructure on which expansion or redevelopment occursM&PCEOChief executive officerMtpaCAGRCompound Annual Growth RateMWCAPEXCapital ExpenditureNear OrdeCaptal ExpenditureCompanyNurray & Roberts Holdings LimitedCPPPClough Phantom Share PlanNPICSRCorporate social investmentOKRCRMCritical Risk ManagementOMSCompanies ActAct 71 of 2008 (as amended)OBBEBITEarnings Before Interest and TaxOrder BooEBITEarnings Before Interest, Tax, Depreciation and AmortisationOrder BooEEEmployment EquityPWEMEAEurope, Middle East & AfricaPWEPCEngineering, Procurement, Construction and ManagementPWEPSEarnings Per SharePNGFy2020For the year ended 30 June 2020RMPPFy2021For the year ended 30 June 2020RMIPPFy2021For the year ended 30 June 2021Share OpGCR MongoliaJoint venture between Clough, RUC Cementation Mining and Gobi Infrastructure PartnersShare OpGCRMongoliaJoint venture between Clough, RUPShare OpGRentieldNew, undeveloped property where there is no need to work within the constraints of existing buildings or infrastructureShare OpIGobal			kV
BOC Bombela Operating Company MAP/CRN Bpd Barrel per Day MAP/CRN Brownfield Existing, developed infrastructure on which expansion or redevelopment occurs M&A CEO Chief financial officer MRW CARR Compound Annual Growth Rate MW CARE Capital Expenditure Near Orde CARR Corporate social investment OEM CSR Corporate social investment OEM CSR Corporate social investment OMS CBIT Earnings Before Interest and Tax Order Boo EBIT Earnings Before Interest, Tax, Depreciation and Amortisation Order Boo EPC Engineering, Procurement and Construction Order Boo EPC Engineering, Procurement and Construction PW FSP Earnings Per Share PR ERI Energy, Resources & Infrastructure PS FSP For the year ended 30 June 2020 Fyz020 FY2020 For the year ended 30 June 2020 RMPP FY2020 For the year ended 30 June 2020 Fyz020	Duaru		m
BpdBarrel per DayM&ABrownfieldExisting, developed infrastructure on which expansion or redevelopment occursMRPECEOChief executive officerMRWCFOChief financial officerMRWCAGRCompound Annual Growth RateMWCAGRCorporate social investmentMera OrdeCSRCorporate social investmentOEMCompanies ActAct 71 of 2008 (as amended)OMRCBITEarnings Before Interest and TaxOrder BooCHEAEurope, Middle East & AfricaPipelineEPCEngineering, Procurement and ConstructionOrder BooEFEmployment EquityPipelineERAEurope, Middle East & AfricaPipelineEPCEngineering, Procurement and ConstructionPipelineFSPEarnings Per SharePipeERIEnergy, Resources & InfrastructurePPEESGEnvironmental, Social and GovernancePPEFY2020For the year ended 30 June 2020RMIPPFY2021For the year ended 30 June 2021RMIPPFY2020For the year ended 30 June 2021SDGGRe MongoliaJoint venture between Clough, R NUC Cementation Mining and Gobi Infrastructure PatheresSDGGreenfieldNew, undeveloped property where there is no need to work within the constraints of existing buildings or infrastructureSDGGRGobi Infrastructure PatheresSDGGreenfieldNew, undeveloped property where there is no need to work within the constraints	BOC		MAP/CRM
Brownfield Existing, developed infrastructure on which expansion or redevelopment occurs MRPE CE0 Chief financial officer MRW CF0 Chief financial officer Mtpa CAGR Compound Annual Growth Rate Mtpa CAPEX Capital Expenditure Near Orde Company Murray & Roberts Holdings Limited NPI CSI Corporate social investment OEM CSR Corporate social investment OEM CRM Critical Risk Management OMS Companies Act Act 71 of 2008 (as amended) EBIT EBITDA Earnings Before Interest and Tax Order Boo Construction Ere Employment Equity Pipeline EMEA Europe, Middle East & Africa PV EPC Engineering, Procurement, Construction and Management PV FY2021 For the year ended 30 June 2020 FY2021 FY2021 For the year ended 30 June 2020 FY2021 FY2021 For the year ended 30 June 2021 GCCE GCR Mongolia Joint venture Partners R0CE	Bpd		840.8
CEOChief executive officerMRWCFOChief financial officerMttpaCAGRCompound Annual Growth RateWear OrdeCAPEXCapital ExpenditureMurray & Roberts Holdings LimitedCAPEXCapital Expenditure esponsibilityOfficerCSRCorporate social investmentOEMCSRCorporate social investmentOEMCSRCorporate social responsibilityOHPCBMCritical Risk ManagementOMSCompanies ActAct 71 of 2008 (as amended)O&MEBITDEarnings Before Interest and TaxD&MEBITDAEarnings Before Interest, Tax, Depreciation and AmortisationOrder BocEEEmployment EquityEmployment EquityEMEAEurope, Middle East & AfricaPVEPCEngineering, Procurement, Construction and ManagementPWFPSEarnings Per SharePEERIEnergine, Resources & InfrastructurePPFSGFor the year ended 30 June 2020FY2021 For the year ended 30 June 2021FV2021For the year ended 30 June 2021RMIPPFV2021For the year ended 30 June 2021GOEGreenfieldNew, undeveloped property where there is no need to work within the constraints of existing buildings or infrastructureSDGGroupMurray & Roberts Holdings and its subsidiariesShare Opt SubsidiariesShare Opt SubsidiariesHPNHigh Potential InacidentSTIHPSHeadine Earnings per ShareSMEE	Brownfield	Existing, developed infrastructure on which	
Letu Child Executive officer Mtpa CFO Chief inancial officer Mtw CAGR Compound Annual Growth Rate MW CAPEX Capital Expenditure Near Orde Company Murray & Roberts Holdings Limited OPS CPSP Clough Phantom Share Plan OEM CSI Corporate social responsibility OHP CRM Critical Risk Management OWS Companies Act Act 71 of 2008 (as amended) OBM EBIT Earnings Before Interest, Tax, Depreciation and Amortisation Order Boo EE Employment Equity Pipeline EMEA Europe, Middle East & Africa PV EPC Engineering, Procurement and Construction and Management PV ESG Environmental, Social and Governance PPE FGF Free Cash Flow RAP FJ2020 For the year ended 30 June 2020 FY2021 FY2020 For the year ended 30 June 2021 RMPP RUC Cementation Mining and Gobi Infrastructure Pathers ROICE ROP auditiags or		· ·	
OrderOrder Michael Unicad Uniced CAGRMWCAGEXCapital ExpenditureNear OrderCAPEXCapital ExpenditureNear OrderCompanyMurray & Roberts Holdings LimitedNPICSICorporate social investmentOffCSRCorporate social investmentOffCRMCritical Risk ManagementOMSCompanies ActAct 71 of 2008 (as amended)OMSEBITEarnings Before Interest and TaxOrder BooEBITDAEarnings Before Interest, Tax, Depreciation and AmortisationOrder BooEEEmployment EquityPipelineEMEAEurope, Middle East & AfricaPVEPCEngineering, Procurement, Construction and ManagementPWEPSEarnings Per SharePVERIEnergy, Resources & InfrastructurePPEESGEnvironmental, Social and GovernancePPPFCFFree Cash FlowRAPFUDFinal Investment DecisionRAPFY2020For the year ended 30 June 2020RMIPPFY2021For the year ended 30 June 2020RMIPPFY2020For the year ended 30 June 2020RMIPPFY2021For the year ended 30 June 2020RMIPPFY2020For the year ended 30 June 2020RMIPPFY2021For the year ended 30 June 2020RMIPPFY2021For the year ended 30 June 2020RMIPPFY2022For the year ended 30 June 2020RMIPPFY2023For the year ended 30 June 2020RMIPP </th <th></th> <th></th> <th></th>			
LAdmCompound Aninual Growth PatterCAPEXCapital ExpenditureCompanyMurray & Roberts Holdings LimitedCPSPClough Phantom Share PlanCSICorporate social investmentCSRCorporate social investmentCompanies ActAct 71 of 2008 (as amended)EBITDEarnings Before Interest and TaxEBITDAEarnings Before Interest and TaxEBITDAEarnings Before Interest and TaxEBITDAEarnings Before Interest, Tax, Depreciation and AmotisationEEEmployment EquityEMEAEurope, Middle East & AfricaEPCEngineering, Procurement and ConstructionPSEarnings Per ShareERIEnergy, Resources & InfrastructureESGEnvironmental, Social and GovernanceFFPFor feitable Share PlanFY2020For the year ended 30 June 2020FY2021For the year ended 30 June 2020GreenfieldNew, undeveloped property where there is no need to work within the constraints of existing buildings or infrastructureGroupMurray & Roberts Holdings and its subsidiariesHPSAHeadline Earnings per ShareHPSAHeadline Earnings per			
CompanyCapital Experiod CurleCompanyMurray & Roberts Holdings LimitedCSRCorporate social investmentCSRCorporate social investmentCRMCritical Risk ManagementCompanies ActAct 71 of 2008 (as amended)EBITEarnings Before Interest and TaxEBITDAEarnings Before Interest and TaxEBITDAEarnings Refore Interest and TaxCorporate social responsibilityOrder BocCRMEurope, Middle East & AfricaEPCEngineering, Procurement and ConstructionConstructionEngineering, Procurement, Construction and ManagementEPSEarnings Per ShareERIEnergy, Resources & InfrastructureESGEnvironmental, Social and GovernanceFCFFree Cash FlowFIDFiorietable Share PlanFY2020For the year ended 30 June 2020FY2021For the year ended 30 June 2020FY2020For the year ended 30 June 2020FY2021For the year ended 30 June 2021GCR MongoliaJoint venture between Clough, RUC Cementation Mining and Golo Infrastructure PartnersGreenfieldNew, undeveloped property where there is no need to work within the constraints of existing buildings or infrastructureGRIGlobal Reporting InitiativeGroupMurray & Roberts Holdings and its subsidiariesHPPAHigh Potential HazardHPHHigh Potential HazardHPHHigh Potential Flancial Reporting StandardsIndependentIndependent Board cons			
CPSPClough Phantom Share PlanNPICSICorporate social investmentOEMCRMCorporate social investmentOEMCRMCritical Risk ManagementOMSCompanies ActAct 71 of 2008 (as amended)OBMEBITDEarnings Before Interest and TaxOrder BooEBITDAEarnings Before Interest, Tax, Depreciation and AmortisationOrder BooEEEmployment EquityPipelineEMEAEurope, Middle East & AfricaPipelineEPCEngineering, Procurement and Construction and ManagementPVESGEnvironmental, Social and GovernancePPEFGFFree Cash FlowRAPFIDFinal Investment DecisionRAPFY2020For the year ended 30 June 2020RMPPFY2021For the year ended 30 June 2020SADCGreenfieldNew, undeveloped property where there is no need to work within the constraints of existing buildings or infrastructureSDGGRIGlobal Reporting InitiativeSDGGroupMurray & Roberts Holdings and its subsiciariesSMPEIHPHHigh Potential HazardTGFDHPHHigh Potential HazardTGFDIRSAInternational Fi			
CSICorporate social investmentOFFCSRCorporate social responsibilityOHPCRMCritical Risk ManagementOHPCompanies ActAct 71 of 2008 (as amended)OMSEBITEarnings Before Interest and TaxOrder BooEBITDAEarnings Before Interest, Tax, Depreciation and AmortisationOrder BooEEEmployment EquityPipelineEMEAEurope, Middle East & AfricaPiWEPCEngineering, Procurement and ConstructionPWEPSEarnings Per SharePNGERIEnergy, Resources & InfrastructurePSESGEnvironmental, Social and GovernancePPPFCFFree Cash FlowRAPFIDFinal Investment DecisionRIPPFY2020For the year ended 30 June 2020RMPPFY2021For the year ended 30 June 2021RMPPGCR MongoliaJoint venture between Clough, RUC cementation Mining and Gobi Infrastructure PartnersROICEGroupMurray & Roberts Holdings and its subsidiariesShare Opt SchemeShare OptHPAHigh Potential IncidentSTITCFDHPSHeadline Earnings per ShareSMEIHPSHeadline Earnings per ShareSMEIHPHHigh Potential IncidentSTIHPSHeadline Earnings per ShareSMEIHPHHigh Potential IncidentTCFDIRSInternational Financial Reporting StandardsTCFDIndependent Board constituted to respond to the offe			
CSRCorporate social responsibilityUEMCRMCritical Risk ManagementOHPCompanies ActAct 71 of 2008 (as amended)OMSCBITEarnings Before Interest and TaxORMEBITDAEarnings Before Interest, Tax, Depreciation and AmortisationOrder BooEEEmployment EquityPipelineEMEAEurope, Middle East & AfricaProcurement and ConstructionEPCEngineering, Procurement, Construction and ManagementPIWEPSEarnings Per SharePVGERIEnergy, Resources & InfrastructurePPEESGEnvironmental, Social and GovernancePPPFCFFree Cash FlowRAPFDFinal Investment DecisionRMIPPFY2020For the year ended 30 June 2020RMIPPFY2021For the year ended 30 June 2020RMIPPFY2020For the year ended 30 June 2020RMIPPFY2021For the year ended 30 June 2020RMIPPFY2020For the year ended 30 June 2020RMIPPGreenfieldNew, undeveloped property where there is no need to work within the constraints of existing buildings or infrastructureSDGGroupMurray & Roberts Holdings and its subsicitariesShare Opt SchemeHPSHeadline Earnings per ShareSMEHDSAHistorically Disadvantaged South AfricansSMPEIHPHHigh Potential IncidentTBMIASInvestment Analysts SocietyTCFDIFRSInternational Financial Reporting Standar			
CRMCritical Risk ManagementOHPCompanies ActAct 71 of 2008 (as amended)OMSEBITEarnings Before Interest and TaxOMSEBITDAEarnings Before Interest and TaxOrder BooEBITDAEarnings Before Interest, Tax, Depreciation and AmortisationOrder BooEEEmployment EquityPipelineEMEAEurope, Middle East & AfricaPivelineEPCEngineering, Procurement and ConstructionPiwEPSEarnings Per SharePivERIEnergy, Resources & InfrastructurePPEFCFFree Cash FlowRAPFIDFinal Investment DecisionRAPFSPForfeitable Share PlanREIPPPFY2020For the year ended 30 June 2020RMIPPFY2021For the year ended 30 June 2021RMIPPGCR MongoliaJoint venture between Clough, RUC Cementation Mining and Gobi Infrastructure PartnersROICEGreenfieldNew, undeveloped property where there is no need to work within the constraints of existing buildings or infrastructureShare 0pi SubcidariesGRIGlobal Reporting InitiativeSoGShare 0pi SchemeGrupMurray & Roberts Holdings and its subscidariesShare 0pi SchemeHPSHeadline Earnings per ShareSMEHBSAHistorically Disadvantaged South AfricansSMPEIHPHHigh Potential HazardTIFCEHPHHigh Potential Reporting CouncilTIKTINSInternational Financial Reporting Standards </th <th></th> <th></th> <th>-</th>			-
Companies ActAct 71 of 2008 (as amended)UWSEBITEarnings Before Interest and Tax0&MEBITDAEarnings Before Interest, Tax, Depreciation and Amortisation0rder BooEEEmployment EquityPipelineEMEAEurope, Middle East & AfricaProcurement and ConstructionEPCEngineering, Procurement, Construction and ManagementPWEPSEarnings Per SharePNGERIEnergy, Resources & InfrastructurePPEESGEnvironmental, Social and GovernancePPPFY2020For the year ended 30 June 2020RMIPPFY2021For the year ended 30 June 2021Gobi Infrastructure PartnersGCR MongoliaJoint venture between Clough, RUC Cementation Mining and Gobi InfrastructureRMIPPGreenfieldNew, undeveloped property where there is no need to work within the constraints of existing buildings or infrastructureShare Opi Share OpiGRIGlobal Reporting InitiativeShare Opi Share Opi SubsidiariesShare Opi Share Opi Share Opi Share Opi Share Opi Share Opi Share Opi SubsidiariesShare Opi Share Opi Share Opi Share Opi Share Opi Share Opi Share Opi Share Opi Share Opi Share Opi ShaneStillHPSHeadline Earnings per ShareShare Opi Share Opi Share Opi Share Opi SubsidiariesStillHPSHeadline Earnings per ShareShare Opi Share Opi Share Opi SubsidiariesStillHPSHeadline Earnings per ShareShare Opi Share Opi Share Opi Share Opi Share O			
EBITEarnings Before Interest and IaxCBITDAEarnings Before Interest, Tax, Depreciation and AmortisationEEEmployment EquityEMEAEurope, Middle East & AfricaEPCEngineering, Procurement and ConstructionEPSEarnings Per ShareERIEnergy, Resources & InfrastructureESGEnvironmental, Social and GovernanceFV2020For the year ended 30 June 2020FY2021For the year ended 30 June 2021GCR MongoliaJoint venture between Clough, RUC Cementation Mining and Gobi InfrastructureGreenfieldNew, undeveloped property where there is no need to work within the constraints of existing buildings or infrastructureGRIGlobal Reporting InitiativeGroupMurray & Roberts Holdings and its subsidiariesHEPSHeadline Earnings per ShareHEPSHeadline Earnings per ShareHEPSInternational Financial Reporting StandardsIndependentIndependent Board constituted to respondIndependentIndependent Board constituted to respondIndependentIndependent Regulatory Board for AuditorsIRIRIndependent Power ProducersIRCRIndependent Regulatory Board for Auditors<	Companies Act	Act 71 of 2008 (as amended)	
Earnings Before Interest, Tax, Depreciation and AmortisationOrder Boc PipelineEEEmployment EquityEEMEAEurope, Middle East & AfricaPWEPCEngineering, Procurement and Construction and ManagementPWEPSEarnings Per SharePKERIEnergy, Resources & InfrastructurePPEESGEnvironmental, Social and GovernancePPEFFFFree Cash FlowRAPFIDFinal Investment DecisionREIPPPFY2020For the year ended 30 June 2020RMIPPFY2020For the year ended 30 June 2021RMIPPFY2020For the year ended 30 June 2021RMIPPFY2021For the year ended 30 June 2021ROEGreenfieldNew, undeveloped property where there is no need to work within the constraints of existing buildings or infrastructureSADCGroupMurray & Roberts Holdings and its subsidiariesSMEHEPSHeadline Earnings per ShareSMEHDSAHistorically Disadvantaged South AfricansSMPEIHPHHigh Potential IncidentSTIHSEHeath, Safety and EnvironmentSMEIASInternational Financial Reporting StandardsInterIndependent Board constituted to respond to the offer by ATONTrCEIRBAIndependent Regulatory Board for AuditorsTRIRJoint VentureKing IV King IV Report on CorporateVulindlela	EBIT		
EEEmployment EquityPipelineEMEAEurope, Middle East & AfricaPiWEMEAEurope, Middle East & AfricaPWEPCEngineering, Procurement and Construction and ManagementPWEPSEarnings Per SharePWERIEnergy, Resources & InfrastructurePPEESGEnvironmental, Social and GovernancePPEFCFFree Cash FlowRAPFIDFinal Investment DecisionRAPFY2020For the year ended 30 June 2020RMIPPFY2021For the year ended 30 June 2021RMPPFY2021For the year ended 30 June 2021RMPPGcR MongoliaJoint venture between Clough, RUC Cementation Mining and Gobi Infrastructure PartnersROEGreenfieldNew, undeveloped property where there is no need to work within the constraints of existing buildings or infrastructureSADCGRIGlobal Reporting InitiativeSDGGroupMurray & Roberts Holdings and its subsidiariesSMEEHEPSHeadline Earnings per ShareSMEHDSAHistorically Disadvantaged South AfricansSMPEIHPHHigh Potential IncidentSTIHSEHealth, Safety and EnvironmentTBMIASIndependent Board constituted to respondTFCEBoardIndependent Regulatory Board for AuditorsTRIRJSE LimitedJohannesburg Stock ExchangeTKCRIRBAIndependent Regulatory Board for AuditorsTRIRINGJoint VentureVIL<	EBITDA		
EMEAEurope, Middle East & AfricaEPCEngineering, Procurement and Constructionand ManagementPVEPSEarnings Per ShareERIEnergy, Resources & InfrastructurePESEarnings Per ShareERIEnergy, Resources & InfrastructurePFCFFree Cash FlowFIDFinal Investment DecisionFY2020For the year ended 30 June 2020FY2021For the year ended 30 June 2021GCR MongoliaJoint venture between Clough, RUC Cementation Mining and Gobi Infrastructure PartnersGreenfieldNew, undeveloped property where there is no need to work within the constraints of existing buildings or infrastructureGRIGlobal Reporting InitiativeGroupMurray & Roberts Holdings and its subsidiariesHEPSHeadline Earnings per ShareHEPSHeadline Earnings per ShareHBM Historically Disadvantaged South AfricansHPHHigh Potential InacidantHSEInternational Innancial Reporting StandardsIndependent BoardIndependent Board constituted to respond to the offer by ATONIRC IndependentIndependent Regulatory Board for AuditorsJSE Limited Johannesburg Stock ExchangeTRIR TSRJVJoint VentureKing IVKing IV Report on Corporate			
EPCEngineering, Procurement and ConstructionEPCMEngineering, Procurement, Construction and ManagementEPSEarnings Per ShareERIEnergy, Resources & InfrastructurePPEESGEnvironmental, Social and GovernanceFCFFree Cash FlowFIDFinal Investment DecisionFSPForfeitable Share PlanFY2020For the year ended 30 June 2020FY2021For the year ended 30 June 2021GCR MongoliaJoint venture between Clough, RUC Cementation Mining and Gobi Infrastructure PartnersGreenfieldNew, undeveloped property where there is no need to work within the constraints of existing buildings or infrastructureGRIGlobal Reporting InitiativeGroupMurray & Roberts Holdings and its subsidiariesHEPSHeadline Earnings per ShareHEPSHeadline Earnings per ShareHEPSHeadline Earnings per ShareHBMHigh Potential HazardHPHHigh Potential IncidentHSEHealth, Safety and EnvironmentINvestment Analysts SocietyTICFDIRRInternational Financial Reporting CouncilIRRIndependent Board constituted to respond to the offer by ATONIRRIndependent Regulatory Board for AuditorsJSE LimitedJohnnesburg Stock ExchangeJVJoint VentureKing IVKing IV Report on Corporate			
ConstructionEPCMEngineering, Procurement, Construction and ManagementEPSEarnings Per ShareERIEnergy, Resources & InfrastructurePPEESGEnvironmental, Social and GovernancePFDFinal Investment DecisionFIDFinal Investment DecisionFY2020For the year ended 30 June 2020FY2021For the year ended 30 June 2021GCR MongoliaJoint venture between Clough, RUC Cementation Mining and Gobi Infrastructure PartnersGreenfieldNew, undeveloped property where there is no need to work within the constraints of existing buildings or infrastructureGRIGlobal Reporting InitiativeGroupMurray & Roberts Holdings and its subsidiariesHEPSHeadline Earnings per ShareHEPSHeadline Earnings per ShareHBAHigh Potential IncidentHSSInvestment Analysts SocietyIFRSInternational Financial Reporting IstandardsIndependentIndependent Board constituted to respond to the offer by ATONIRCInternational Integrated Reporting CouncilIPPIndependent Regulatory Board for AuditorsJSE LimitedJoint VentureVJoint VentureVJoint Venture			
and ManagementPVEPSEarnings Per SharePNGERIEnergy, Resources & InfrastructurePPEESGEnvironmental, Social and GovernancePPEFCFFree Cash FlowRAPFIDFinal Investment DecisionRAPFV2020For the year ended 30 June 2020RMIPPFY2021For the year ended 30 June 2021RMIPPGCR MongoliaJoint venture between Clough, RUC Cementation Mining and Gobi Infrastructure PartnersROEGreenfieldNew, undeveloped property where there is no need to work within the constraints of existing buildings or infrastructureSADCGRIGlobal Reporting InitiativeSDGGroupMurray & Roberts Holdings and its subsidiariesShare Opt SchemeHEPSHeadline Earnings per ShareSMEHBPAHigh Potential HazardSMEHPHHigh Potential IncidentSTIHSEHealth, Safety and EnvironmentTBMIASInvestment Analysts SocietyTCFDIFRSInternational Financial Reporting StandardsTFCEIndependent BoardIndependent Regulatory Board for AuditorsTRCRIRBAIndependent Regulatory Board for AuditorsTRCRIRBAIndependent Regulatory Board for AuditorsTSRJVJoint VentureVFLVulindlela		Construction	
EPSEarnings Per SharePNGERIEnergy, Resources & InfrastructurePPEESGEnvironmental, Social and GovernancePPPFCFFree Cash FlowRAPFIDFinal Investment DecisionRAPFY2020For the year ended 30 June 2020RMIPPFY2021For the year ended 30 June 2021GCR MongoliaJoint venture between Clough, RUC Cementation Mining and Gobi Infrastructure PartnersROEGreenfieldNew, undeveloped property where there is no need to work within the constraints of existing buildings or infrastructureSDGGRIGlobal Reporting InitiativeSDGGroupMurray & Roberts Holdings and its subsidiariesSchemeHEPSHeadline Earnings per ShareSMEHDSAHistorically Disadvantaged South AfricansSMPEIHPHHigh Potential IncidentSTIHSEHealth, Safety and EnvironmentTBMIASInternational Financial Reporting StandardsTFCEIndependent BoardIndependent Board constituted to respond BoardTFCEIRBAIndependent Regulatory Board for AuditorsTRCRJVJoint VentureVFLVilindlela	EPCM		
ERIEnergy, Resources & InfrastructurePPEESGEnvironmental, Social and GovernancePPPFCFFree Cash FlowRAPFIDFinal Investment DecisionRAPFSPForfeitable Share PlanREIPPPFY2020For the year ended 30 June 2020RMIPPFY2021For the year ended 30 June 2021GCR MongoliaJoint venture between Clough, RUC Cementation Mining and Gobi Infrastructure PartnersROEGreenfieldNew, undeveloped property where there is no need to work within the constraints of existing buildings or infrastructureSADCGroupMurray & Roberts Holdings and its subsidiariesShare Opt SchemeHEPSHeadline Earnings per ShareSMEHDSAHistorically Disadvantaged South AfricansSMPEIHPHHigh Potential IncidentSTIHSEHealth, Safety and EnvironmentTFCEIndependent BoardIndependent Board constituted to respond for the offer by ATONTFCEIRBAIndependent Regulatory Board for AuditorsTRCRJyJoint VentureVFLVilindlela	EDC		
ESGEnvironmental, Social and GovernanceFTCFCFFree Cash FlowRAPFIDFinal Investment DecisionRAPFSPForfeitable Share PlanREIPPPFY2020For the year ended 30 June 2020RMIPPFY2021For the year ended 30 June 2021RMPPGCR MongoliaJoint venture between Clough, RUC Cementation Mining and Gobi Infrastructure PartnersROEGreenfieldNew, undeveloped property where there is no need to work within the constraints of existing buildings or infrastructureSDGGRIGlobal Reporting InitiativeSDGGroupMurray & Roberts Holdings and its subsidiariesShare Opt SchemeHEPSHeadline Earnings per ShareSMEHDSAHistorically Disadvantaged South AfricansSMPEIHPHHigh Potential HazardTCFDINdependentIndependent Board constituted to respond to the offer by ATONTCFDIRCInternational Integrated Reporting CouncilTNTIPPIndependent Regulatory Board for AuditorsTRIR TSRJoint VentureVIVilindlela			
FCFFree Cash FlowFreeFIDFinal Investment DecisionRAPFSPForfeitable Share PlanREIPPPFY2020For the year ended 30 June 2020RMIPPFY2021For the year ended 30 June 2021RMIPPGCR MongoliaJoint venture between Clough, RUC Cementation Mining and Gobi Infrastructure PartnersRMPGreenfieldNew, undeveloped property where there is no need to work within the constraints of existing buildings or infrastructureROICEGRIGlobal Reporting InitiativeSDGGroupMurray & Roberts Holdings and its subsidiariesShare Opt SchemeHEPSHeadline Earnings per ShareSMEHDSAHistorically Disadvantaged South AfricansSMPEIHPHHigh Potential HazardTGFDHPSIndependent Board constituted to respond to the offer by ATONTGFDIRESInternational Integrated Reporting CouncilTNTIPPIndependent Regulatory Board for AuditorsTRIRJSE LimitedJohannesburg Stock ExchangeTSRJVJoint VentureVELVulindlela			
FIDFinal Investment DecisionREIPPPFSPForfeitable Share PlanREIPPPFY2020For the year ended 30 June 2020RMIPPFY2021For the year ended 30 June 2021RMIPPGCR MongoliaJoint venture between Clough, RUC Cementation Mining and Gobi Infrastructure PartnersRMPGreenfieldNew, undeveloped property where there is no need to work within the constraints of existing buildings or infrastructureROLEGRIGlobal Reporting InitiativeSDGGroupMurray & Roberts Holdings and its subsidiariesShare Opt SchemeHEPSHeadline Earnings per ShareSMEHDSAHistorically Disadvantaged South AfricansSMPEIHPHHigh Potential HazardTGFDHPIHigh Potential IncidentTGFDHSEInternational Financial Reporting StandardsTGFDIndependentIndependent Board constituted to respond to the offer by ATONTJ/dayIRCInternational Integrated Reporting CouncilTNTIPPIndependent Regulatory Board for AuditorsTRIR TSRJoint VentureVIVilindlela	FCF		
FSPForfeitable Share PlanFY2020For the year ended 30 June 2020FY2021For the year ended 30 June 2021GCR MongoliaJoint venture between Clough, RUC Cementation Mining and Gobi Infrastructure PartnersRMPP ROEGreenfieldNew, undeveloped property where there is no need to work within the constraints of existing buildings or infrastructureSADCGRIGlobal Reporting InitiativeSDGGroupMurray & Roberts Holdings and its subsidiariesShare Opt SchemeHEPSHeadline Earnings per ShareSMEHBAHigh Potential HazardTIHPHHigh Potential IncidentSTIHSEHealth, Safety and EnvironmentTGFDIndependent BoardIndependent Board constituted to respond to the offer by ATONTFCEIRCInternational Integrated Reporting CouncilTNTIPPIndependent Regulatory Board for AuditorsTRIRJSE Limited Johannesburg Stock ExchangeTSRJWJoint VentureYFLVising IVKing IV Report on CorporateVulindlela	FID	Final Investment Decision	
FY2021For the year ended 30 June 2021GCR MongoliaJoint venture between Clough, RUC Cementation Mining and Gobi Infrastructure PartnersRMPPGreenfieldNew, undeveloped property where there is no need to work within the constraints of existing buildings or infrastructureROICEGRIGlobal Reporting InitiativeSDGGroupMurray & Roberts Holdings and its subsidiariesShare Opt SchemeHEPSHeadline Earnings per ShareSMEHDSAHistorically Disadvantaged South AfricansSMPEIHPHHigh Potential IncidentSTIHSEHealth, Safety and EnvironmentTBMIASInternational Financial Reporting StandardsTFCEIndependent BoardIndependent Power ProducersTRCRIRBAIndependent Regulatory Board for AuditorsTRIRJSE Limited Johannesburg Stock ExchangeTSRTRIRJWJoint VentureVylindlela	FSP	Forfeitable Share Plan	NEIFFF
GCR MongoliaJoint venture between Clough, RUC Cementation Mining and Gobi Infrastructure PartnersRMPPGreenfieldNew, undeveloped property where there is no need to work within the constraints of existing buildings or infrastructureROICEGRIGlobal Reporting InitiativeSDGGroupMurray & Roberts Holdings and its subsidiariesShare Opt SchemeHEPSHeadline Earnings per ShareSMEHDSAHistorically Disadvantaged South AfricansSMPEIHPHHigh Potential HazardSTIHSEHealth, Safety and EnvironmentTBMIASInternational Financial Reporting StandardsTFCEIndependent BoardIndependent Board constituted to respond to the offer by ATONTJ/dayIRCInternational Integrated Reporting CouncilTNTIPPIndependent Regulatory Board for AuditorsTRIRJSE LimitedJohannesburg Stock ExchangeTSRJVJoint VentureVFL			RMIPP
RUC Cementation Mining and Gobi Infrastructure PartnersROEGreenfieldNew, undeveloped property where there is no need to work within the constraints of existing buildings or infrastructureROICEGRIGlobal Reporting InitiativeSDGGroupMurray & Roberts Holdings and its subsidiariesShare Opt SchemeHEPSHeadline Earnings per ShareSMEHDSAHistorically Disadvantaged South AfricansSMEHPHHigh Potential HazardSTIHSEHealth, Safety and EnvironmentTBMIASInternational Financial Reporting StandardsTCFDIFRSInternational Integrated Reporting CouncilTTIPPIndependent Power ProducersTRCRIRBAIndependent Regulatory Board for AuditorsTRIRJSE LimitedJohannesburg Stock ExchangeTSRJVJoint VentureVilindlela		,	
Gobi Infrastructure PartnersNotGreenfieldNew, undeveloped property where there is no need to work within the constraints of existing buildings or infrastructureROICEGRIGlobal Reporting InitiativeSDGGroupMurray & Roberts Holdings and its subsidiariesShare Opt SchemeHEPSHeadline Earnings per ShareSMEHDSAHistorically Disadvantaged South AfricansSMEHPHHigh Potential HazardSMEHPIHigh Potential IncidentSTIHSEHealth, Safety and EnvironmentTBMIASInternational Financial Reporting StandardsTCFDIRCInternational Integrated Reporting CouncilTNTIPPIndependent Power ProducersTRCRIRBAIndependent Regulatory Board for AuditorsTRIRJSE LimitedJohannesburg Stock ExchangeYFLVJoint VentureVILKing IVKing IV Report on CorporateVulindlela	GCR Mongolia		RMPP
GreenfieldNew, undeveloped property where there is no need to work within the constraints of existing buildings or infrastructureRONAGRIGlobal Reporting InitiativeSADCGroupMurray & Roberts Holdings and its subsidiariesShare Opt SchemeHEPSHeadline Earnings per ShareSMEHDSAHistorically Disadvantaged South AfricansSMPEIHPHHigh Potential HazardSTIHPSIndependent IncidentSTIHSEHeath, Safety and EnvironmentTBMIASInvestment Analysts SocietyTCFDIFRSInternational Financial Reporting StandardsTCFDIndependent BoardIndependent Power ProducersTRCRIRBAIndependent Regulatory Board for AuditorsTRIRJSE Limited Johannesburg Stock ExchangeTSRTSRJVJoint VentureVELVulindlela		Gobi Infrastructure Partners	
No need to work within the constraints of existing buildings or infrastructureHUNAGRIGlobal Reporting InitiativeSADCGroupMurray & Roberts Holdings and its subsidiariesShare OptHEPSHeadline Earnings per ShareSMEHDSAHistorically Disadvantaged South AfricansSMPEIHPHHigh Potential HazardSTIHPSIndependentSocietyIndependentIndependent to the offer by ATONTCFDIRCInternational Integrated Reporting CouncilTNTIPPIndependent Regulatory Board for AuditorsTRIRJSE LimitedJohannesburg Stock ExchangeTSRJVJoint VentureVulindlela	Greenfield		
GRIGlobal Reporting InitiativeSDGGroupMurray & Roberts Holdings and its subsidiariesShare Opt SchemeHEPSHeadline Earnings per ShareSMEHDSAHistorically Disadvantaged South AfricansSMEHPHHigh Potential HazardSTIHPIHigh Potential IncidentSTIHSEHealth, Safety and EnvironmentTBMIASInvestment Analysts SocietyTCFDIFRSInternational Financial Reporting StandardsTFCEIndependentIndependent Board constituted to respond to the offer by ATONTJ/dayIIRCInternational Integrated Reporting CouncilTNTIPPIndependent Regulatory Board for AuditorsTRIRJSE LimitedJohannesburg Stock ExchangeTSRJVJoint VentureVFLVulindlela		no need to work within the constraints of	
GroupMurray & Roberts Holdings and its subsidiariesShare Opt SchemeHEPSHeadline Earnings per ShareSMEHDSAHistorically Disadvantaged South AfricansSMEHPHHigh Potential HazardSMPEIHPIHigh Potential IncidentSTIHSEHealth, Safety and EnvironmentTBMIASInvestment Analysts SocietyTCFDIFRSInternational Financial Reporting StandardsTFCEIndependentIndependent Board constituted to respond to the offer by ATONTJ/dayIIRCInternational Integrated Reporting CouncilTNTIPPIndependent Regulatory Board for AuditorsTRIRJSE LimitedJohannesburg Stock ExchangeTSRJVJoint VentureVFL	0.01	<u> </u>	
subsidiariesSchemeHEPSHeadline Earnings per ShareSMEHDSAHistorically Disadvantaged South AfricansSMPEIHPHHigh Potential HazardSTIHPIHigh Potential IncidentSTIHSEHealth, Safety and EnvironmentTBMIASInvestment Analysts SocietyTCFDIFRSInternational Financial Reporting StandardsTFCEIndependentIndependent Board constituted to respond to the offer by ATONTJ/dayIIRCInternational Integrated Reporting CouncilTNTIPPIndependent Regulatory Board for AuditorsTRIRJSE LimitedJohannesburg Stock ExchangeTSRJVJoint VentureVFL			
HEPSHeadline Earnings per ShareSMEHDSAHistorically Disadvantaged South AfricansSMPEIHPHHigh Potential HazardSTIHPIHigh Potential IncidentSTIHSEHealth, Safety and EnvironmentTBMIASInvestment Analysts SocietyTCFDIFRSInternational Financial Reporting StandardsTFCEIndependentIndependent Board constituted to respond to the offer by ATONTJ/dayIIRCInternational Integrated Reporting CouncilTNTIPPIndependent Regulatory Board for AuditorsTRIRJSE LimitedJohannesburg Stock ExchangeTSRJVJoint VentureVFL	uroup	, , , , , , , , , , , , , , , , , , , ,	
HDSAHistorically Disadvantaged South AfricansSMPEIHPHHigh Potential HazardFileHPIHigh Potential IncidentSTIHSEHealth, Safety and EnvironmentTBMIASInvestment Analysts SocietyTCFDIFRSInternational Financial Reporting StandardsTFCEIndependentIndependent Board constituted to respond to the offer by ATONTJ/dayIIRCInternational Integrated Reporting CouncilTNTIPPIndependent Regulatory Board for AuditorsTRIRJSE LimitedJohannesburg Stock ExchangeTSRJVJoint VentureVFLKing IVKing IV Report on CorporateVulindlela	HEPS		
HPIHigh Potential IncidentSTIHSEHealth, Safety and EnvironmentTBMIASInvestment Analysts SocietyTCFDIFRSInternational Financial Reporting StandardsTFCEIndependentIndependent Board constituted to respond to the offer by ATONTJ/dayIIRCInternational Integrated Reporting CouncilTNTIPPIndependent Power ProducersTRCRIRBAIndependent Regulatory Board for AuditorsTSRJVJoint VentureVFLKing IVKing IV Report on CorporateVulindlela	HDSA		
HSEHealth, Safety and EnvironmentTBMIASInvestment Analysts SocietyTCFDIFRSInternational Financial Reporting StandardsTCFDIndependentIndependent Board constituted to respond to the offer by ATONTJ/dayIIRCInternational Integrated Reporting CouncilTNTIPPIndependent Power ProducersTRCRIRBAIndependent Regulatory Board for AuditorsTSRJSE LimitedJohannesburg Stock ExchangeVFLVJoint VentureVulindlela	НРН	<u> </u>	
IASInvestment Analysts SocietyTCFDIFRSInternational Financial Reporting StandardsTFCEIndependentIndependent Board constituted to respond to the offer by ATONTFCEIIRCInternational Integrated Reporting CouncilTNTIPPIndependent Power ProducersTRCRIRBAIndependent Regulatory Board for AuditorsTRIRJSE LimitedJohannesburg Stock ExchangeTSRJVJoint VentureVFLKing IVKing IV Report on CorporateVulindlela			
IFRSInternational Financial Reporting StandardsIndependentIndependent Board constituted to respond to the offer by ATONTFCEBoardInternational Integrated Reporting CouncilTNTIIRCIndependent Power ProducersTRCRIRBAIndependent Regulatory Board for AuditorsTRIRJSE LimitedJohannesburg Stock ExchangeTSRJVJoint VentureVFLKing IVKing IV Report on CorporateVulindlela			
Independent BoardIndependent Board constituted to respond to the offer by ATONTFCE TJ/dayIIRCInternational Integrated Reporting CouncilTNTIPPIndependent Power ProducersTRCRIRBAIndependent Regulatory Board for AuditorsTRIRJSE LimitedJohannesburg Stock ExchangeTSRJVJoint VentureVFLKing IVKing IV Report on CorporateVulindlela			TCFD
Boardto the offer by ATONTJ/dayIIRCInternational Integrated Reporting CouncilTNTIPPIndependent Power ProducersTRCRIRBAIndependent Regulatory Board for AuditorsTRIRJSE LimitedJohannesburg Stock ExchangeVFLKing IVKing IV Report on CorporateVulindlela			TECE
IIRCInternational Integrated Reporting CouncilTNTIPPIndependent Power ProducersTRCRIRBAIndependent Regulatory Board for AuditorsTRIRJSE LimitedJohannesburg Stock ExchangeTSRJVJoint VentureVFLKing IVKing IV Report on CorporateVulindlela			
IPPIndependent Power ProducersTRCRIRBAIndependent Regulatory Board for AuditorsTRIRJSE LimitedJohannesburg Stock ExchangeTSRJVJoint VentureVFLKing IVKing IV Report on CorporateVulindlela			
IRBAIndependent Regulatory Board for AuditorsTRIRJSE LimitedJohannesburg Stock ExchangeTSRJVJoint VentureVFLKing IVKing IV Report on CorporateVulindlela			
JSE Limited Johannesburg Stock Exchange TSR JV Joint Venture VFL King IV King IV Report on Corporate Vulindlela		i	
JV Joint Venture VFL King IV King IV Report on Corporate Vulindlela			
King IV King IV Report on Corporate Vulindlela		·	
			Vulindlela
			WACC

	Key Performance Indicator
	Key Performance Area
	Liquefied Natural Gas
	Long-term incentives
	Lost-time injury
R	Lost Time Injury Frequency Rate
SIP	Long-Term Cash Settled Incentive Plan
	Kilometre
	kilovolt
	metres
P/CRM	Major Incident Prevention/Critical Risk Management
4	Mergers & Acquisitions
n PE	Murray & Roberts Power & Energy
N	Murray & Roberts Water
a	Million Metric Tonnes Per Annum
	Megawatt
r Orders	Tenders where the Group is the preferred
	bidder and final award is subject to
	financial/commercial close
	Non-process Infrastructure
1	Original Equipment Manufacturers
	Ore Handling Plant
5	Opportunity Management System
1	Operations & Maintenance
er Book	Confirmed and signed project orders
er Book	Tenders, budgets, feasibilities and prequalifications the Group is currently
eline	working on (excluding Near Orders).
	It also includes opportunities which are
	being tracked and are expected to come
	to the market in the next 36 months
	Power, Industrial and Water
	Photovoltaic Papua New Guinea
	Property, Plant and Equipment
	Public Private Partnership
	Reconciliation Action Plan
рр	Renewable Energy Independent Power
	Producer Procurement
PP	Risk Mitigation Independent Power
	Producer
PP	Risk Mitigation Power Purchase
	Return on Equity
CE	Return on Invested Capital Employed
A	Return on Net Assets
C	Southern African Development Community
re Option	Sustainable Development Goals Murray & Roberts Holdings Limited
eme	Employee Share Incentive Scheme
	Small to medium enterprises
PEI	Structural, Mechanical, Piping, Electrical,
	Instrumentation
	Short-term incentives
1	Tunnel Boring Machine
D	Task Force on Climate-related Financial
	Disclosures
E	Total Fixed Cost of Employment
lay	Terajoule per day
	Terra Nova Technologies
R	Total Recordable Case Rate
1	Total Recordable Incident Rate
	Total Shareholder Return
	Visible Felt Leadership
ndlela CC	Letsema Vulindlela Black Executives Trust Weighted Average Cost of Capital

MURRAY & ROBERTS INTERNATIONAL

Australia

CLOUGH

Alluvion Perth, Level 9 58 Mounts Bay Road Perth, Western Australia 6005 **Tel:** +61 8 9281 9281 **Email:** clough@clough.com.au

RUC CEMENTATION MINING

3/138 Abernethy Road, Belmont Perth, Western Australia 6104 **Tel:** +61 8 9270 9666 **Email:** info@ruc.com.au

e2o

21 Heath Street, Lonsdale Adelaide, South Australia 5160 **Tel:** +61 8 8186 0300 **Email:** admin@e2o.com.au

Canada

CEMENTATION CANADA

590 Graham Drive, North Bay ON P1B 7S1 Tel: +1 705 472 3381 Email: info@cementation.com

MERIT CONSULTANTS INTERNATIONAL

401 – 750 West Pender Street Vancouver, British Columbia V6C 2T8 Tel: (604) 669-8444 Email: info@meritconsultants.net

CLOUGH CANADA

115 Quarry Park Rd, Calgary AB T2C 5G9 **Tel:** +1 403 523 2000 **Email:** cloughcanada@cloughgroup.com

Ghana

MURRAY & ROBERTS MINING SERVICES GHANA

Ambassador Hotel Commercial Centre 5th Floor Unit 3 & 4 Independence Avenue Ridge, Accra **Tel:** +233 302 633 888 **Email:** info.cementation@murrob.com

Scotland

BOOTH WELSH

3 Riverside Way Irvine, Ayrshire KA115DJ **Tel:** +44 3450 344344 **Email:** webenguiries@boothwelsh.co.uk

United States of America

CEMENTATION USA

10150 South Centennial Parkway Suite 110, Salt Lake City, Utah 84070 **Tel:** +1 801 937 4120 **Email:** infous@cementation.com

TERRA NOVA TECHNOLOGIES

10770 Rockvill Street # A Santee, California 92071 **Tel:** +1 619-596-7400 **Email:** ron.kelly@tntinc.com

CLOUGH USA

9800 Richmond Avenue Houston, Texas 77042 Tel: +713 267 5500 Email: cloughusa@cloughgroup.com

CHOIV HOUSTON

Suite 3333 1221 McKinney Street One Houston Centre Houston, Texas 77010 **Tel:** +713 946 6775 **Email:** clough@clough.com.au

Zambia

MURRAY & ROBERTS CEMENTATION ZAMBIA

Plot 6374 Corner Dr Aggrey Avenue and Kariba Road Light Industrial Area, Kitwe **Tel:** +26 097 880 2818 **Email:** info.cementation@murrob.com 149

This report includes certain various "forward-looking statements" within the meaning of Section 27A of the US Securities Act 10 1933 and Section 21 E of the Securities Exchange Act of 1934 that reflect the current views or expectations of the Board with respect to future events and financial and operational performance. All statements other than statements of historical fact are, or may be deemed to be, forward-looking statements, including, without limitation, those concerning the Group's strategy; the economic outlook for the industry; and the Group's liquidity and capital resources and expenditure.

These forward-looking statements speak only as of the date of this report and are not based on historical facts, but rather reflect the Group's current expectations concerning future results and events and generally may be identified by the use of forward-looking words or phrases such as "believe", "expect", "anticipate", "intend", "should", "planned", "may", "potential" or similar words and phrases. The Group undertakes no obligation to update publicly or release any revisions to these forward-looking statements to reflect events or circumstances after the date of this report or to reflect the occurrence of any unexpected events.

Neither the content of the Group's website, nor any website accessible by hyperlinks on the Group's website is incorporated in, or forms part of, this report.